



HIV/AIDS Bureau HIV Performance Measures: Pilot and Results

Tracy Matthews, RN, MHA Clinical Unit, Director Department of Health and Human Services Health Resources and Services Administration





Disclosures

This continuing education activity is managed and accredited by Professional Education Service Group. The information presented in this activity represents the opinion of the author(s) or faculty. Neither PESG, nor any accrediting organization endorses any commercial products displayed or mentioned in conjunction with this activity.

Commercial Support was not received for this activity.





Disclosures

- Tracy Matthews
 - Has no financial interest or relationships to disclose
- CME Staff Disclosures
 - Professional Education Services Group staff have no financial interest or relationships to disclose



Learning Objectives



At the conclusion of this activity, the participant will be able to:

- Summarize HIV performance measurement data from the pilot project
- Examine areas for improvement of HIV care
- Identify challenges in improving performance





Obtaining CME/CE Credit

 If you would like to receive continuing education credit for this activity, please visit:

http://www.pesgce.com/RyanWhite 2012





HIV Measurement Data Pilot Project

- Pilot project to assess:
 - Data collection on HAB Performance Measures
 - Measurement in use
- Understanding of provider (agency) data for performance measurement
- Compare provider (agency) data with regional and national data





Limitations on the Data

- Convenience sample: includes only data from providers voluntarily submitting data in the database
- Cannot be generalized to all RW providers
- Choice of performance measures submitted is determined by provider
- Self-reported and aggregated by the provider at the individual organization
- Includes all HIV clients, not only those receiving services funded by a Ryan White Program grantee
- HAB does NOT validate these data nor does the data go through any monitoring and analysis process



A CONTRACT OF A

Who submitted data?

March 2012 cycle

- Reporting period: Jan 2011-Dec 2011
- 129 providers
- 23 States and Territories
- All 27 measures used

July 2012 cycle

- Reporting period: May 2011-April 2012
- 83 providers
- 12 States and Territories
- All 27 measures used



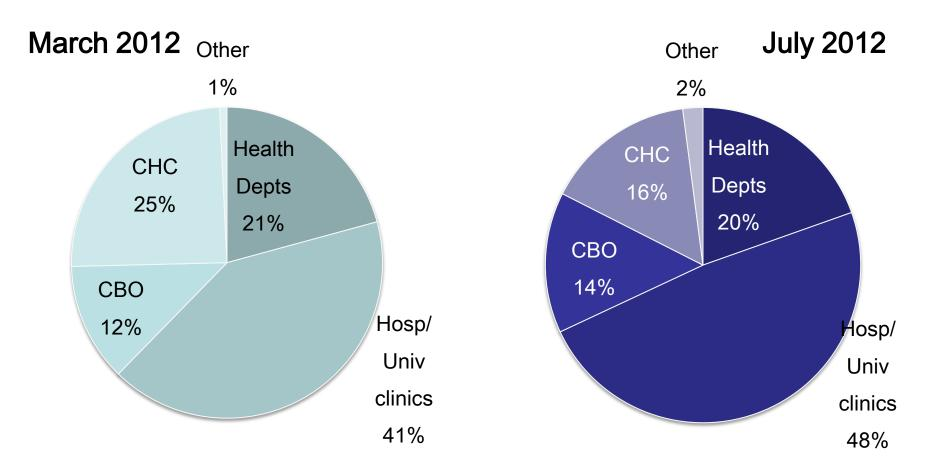


Who submitted data by Part?

Mar	-12	Jul-12			
Part A only	14	Part A only	15		
Part B only	17	Part B only	16		
Part C only	2	Part C only	8		
Part D only	2	Part D only	2		
Multiple Part funding	94	Multiple Part funding	42		



Type of Organizations

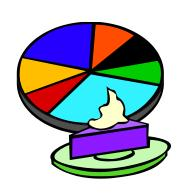





Sources for data

- CAREWare
- ARIES
- Labtracker
- Custom database
- Electronic Health Records (EHR) such as eClinical Works, AllScripts, and others
- Paper charts





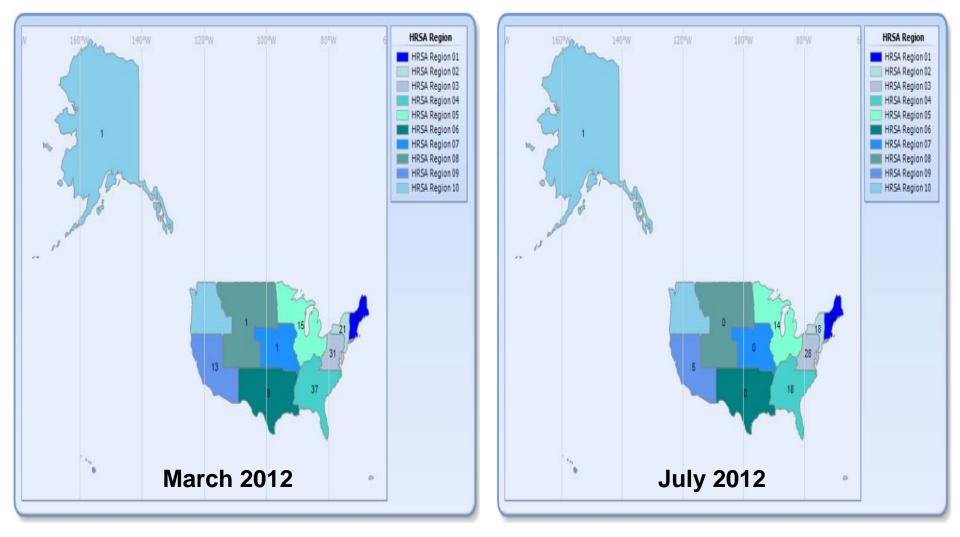








Provider submissions by HHS Regions







What measures are frequently used?

March 2012 Cycle				July 2012 Cycle			
Measure	Provider Usage (N=129)			Measure	Provide (N=	r Usage 83)	
HAART	114	88%		CD4 T-Cell Count	72	86%	
CD4 T-Cell Count	113	87%		Hepatitis C Screening	68	82%	
Medical Visits	112	86%		Medical Visits	68	82%	
Syphilis Screening	108	83%		Syphilis Screening	66	79%	
Hepatitis C Screening	106	82%		HAART	65	78%	





HAB Performance Measures

"Care" Measures	"Screening" Measures	"Counseling" Measures		
ARV Therapy for Pregnant Women	CD4 Count	Adherence Assessment and Counseling		
HAART	Cervical Cancer Screening	Hepatitis/HIV Alcohol Counseling		
Hepatitis B Vaccination	Chlamydia Screening	HIV Risk Counseling		
Influenza Vaccination	Gonorrhea Screening	Mental Health Screening		
MAC Prophylaxis	Hepatitis B Screening	Substance Use Screening		
Medical Visits	Hepatitis C Screening	Tobacco Cessation Counseling		
Oral Exam	Lipid Screening			
PCP Prophylaxis	Syphilis Screening			
Pneumococcal Vaccination	TB Screening			
Viral Load Suppression	Toxoplasmosis Screening			
	Viral Load Monitoring			

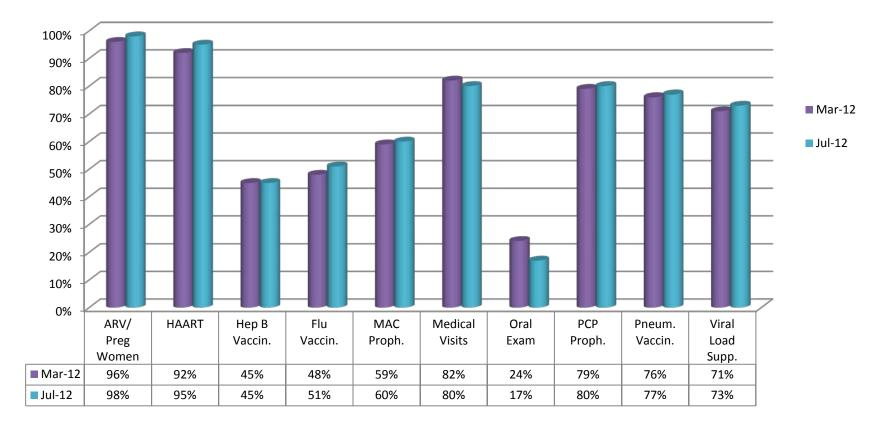




NATIONAL DATA



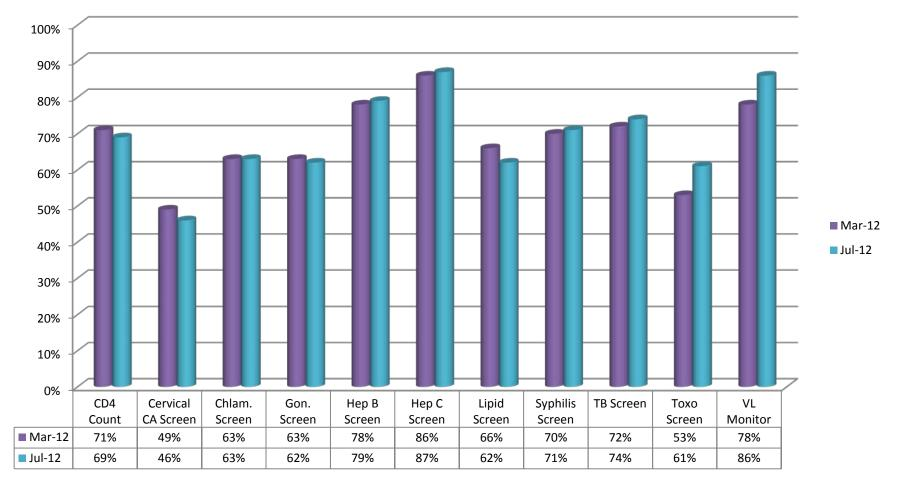
National Data – "Care" Measures







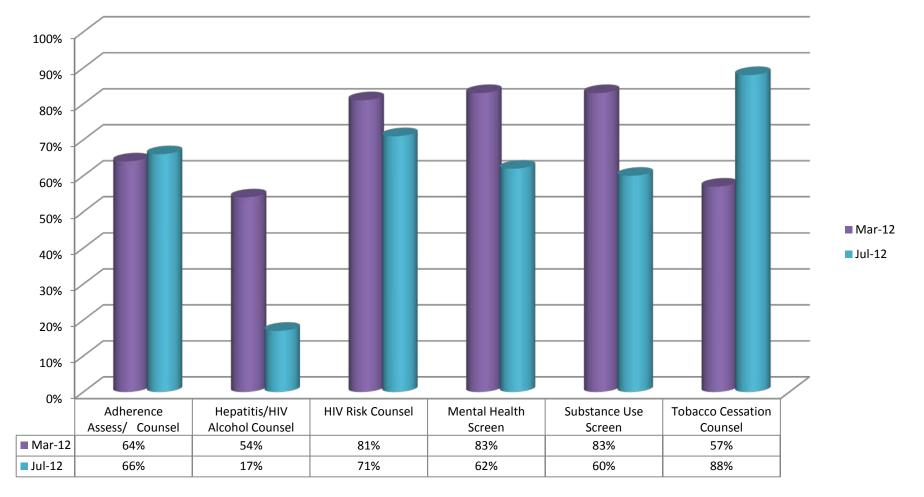
National Data – "Screening" Measures







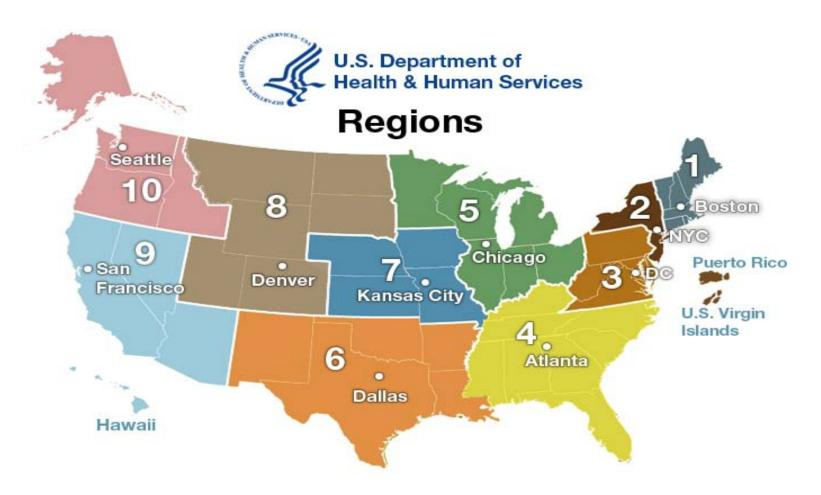
National Data – "Counseling" Measures





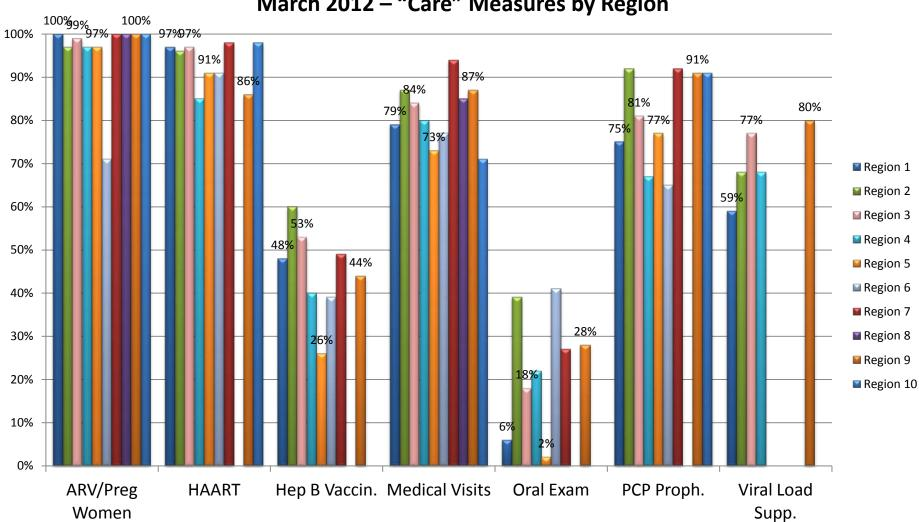


REGIONAL DATA





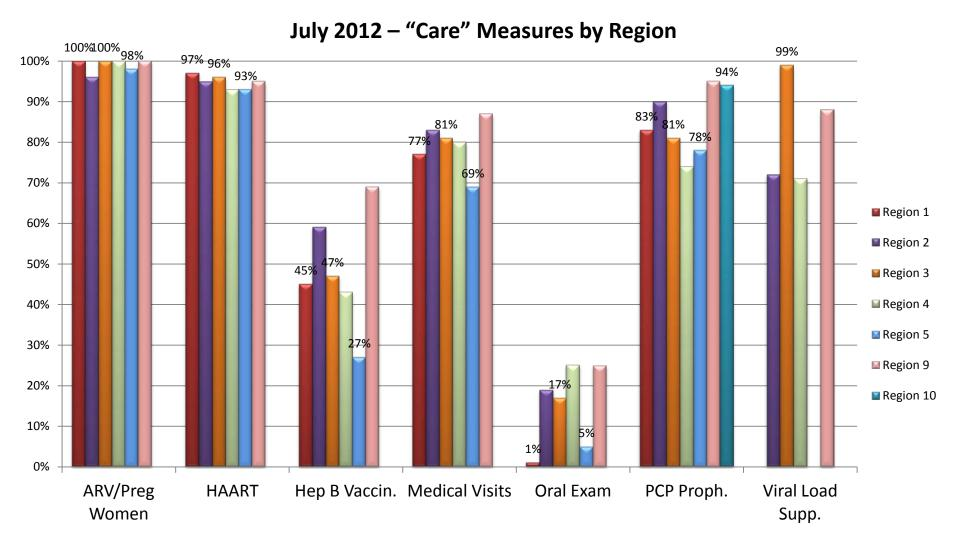




March 2012 – "Care" Measures by Region



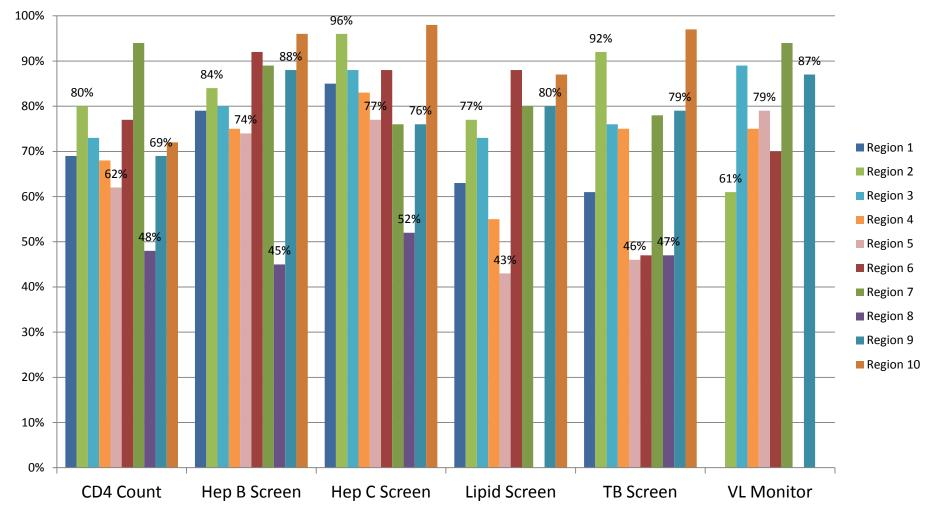






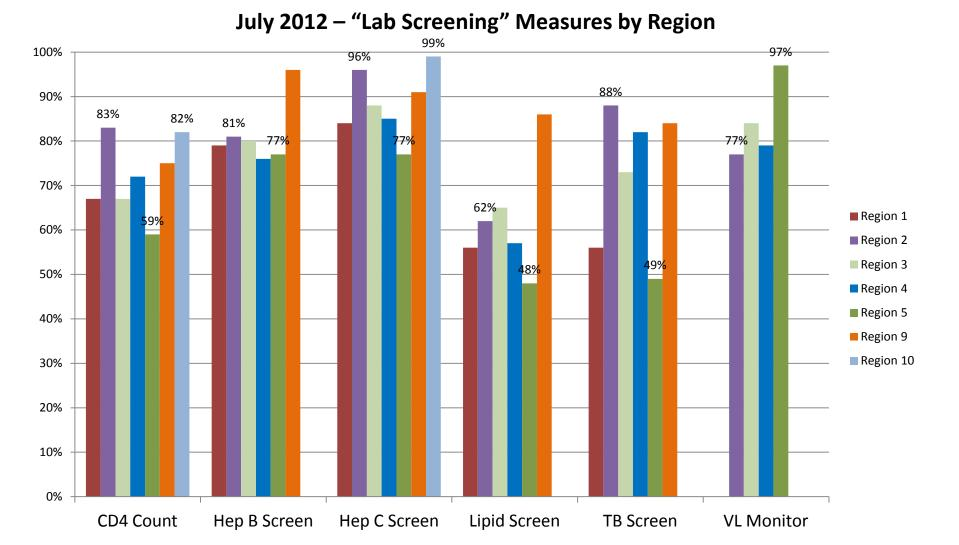






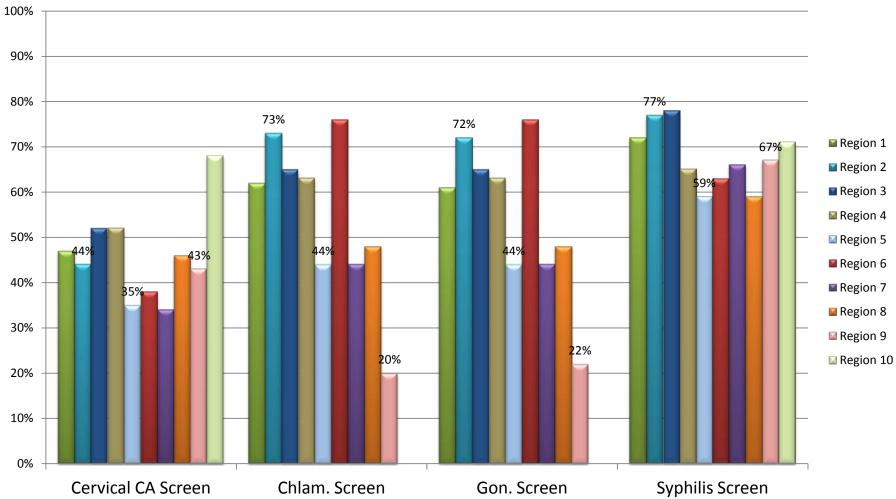










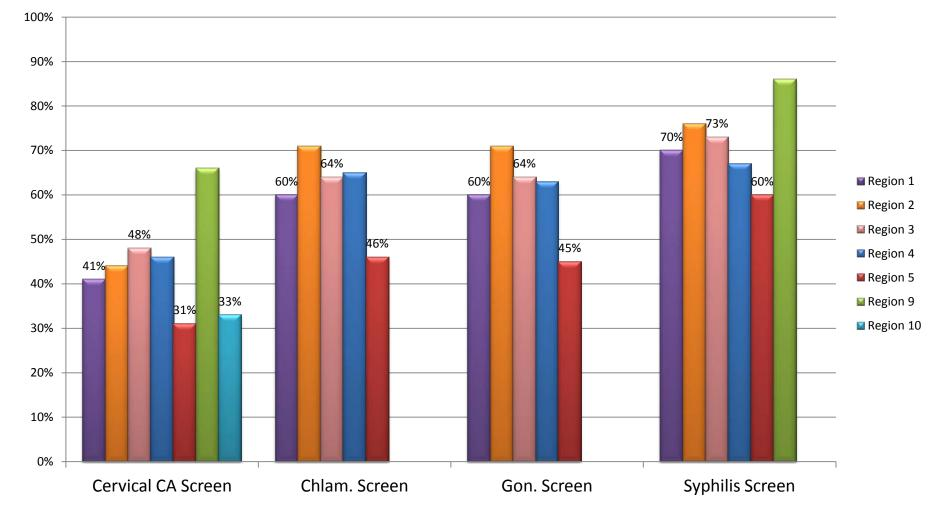


March 2012 – "STD Screening" Measures by Region



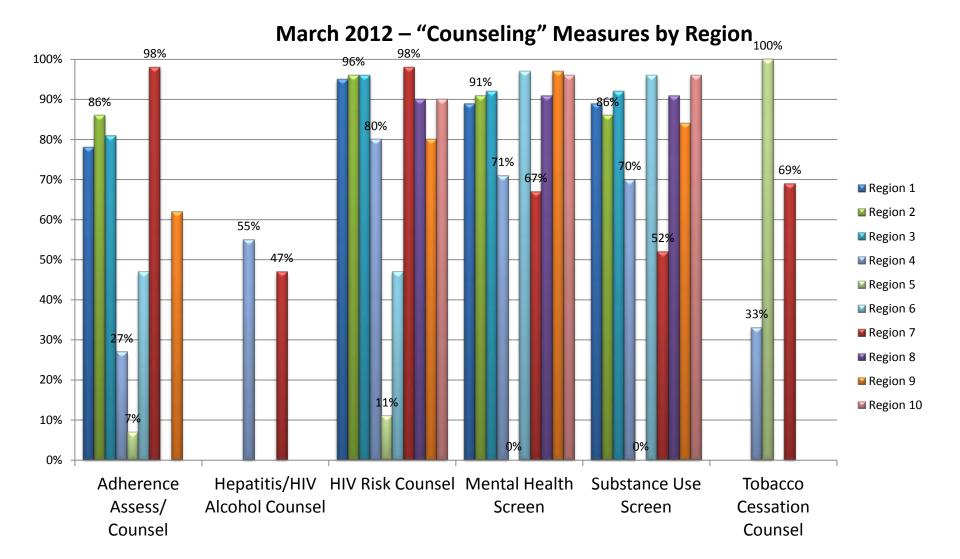


July 2012 – "STD Screening" Measures by Region



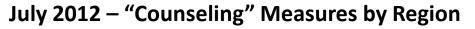


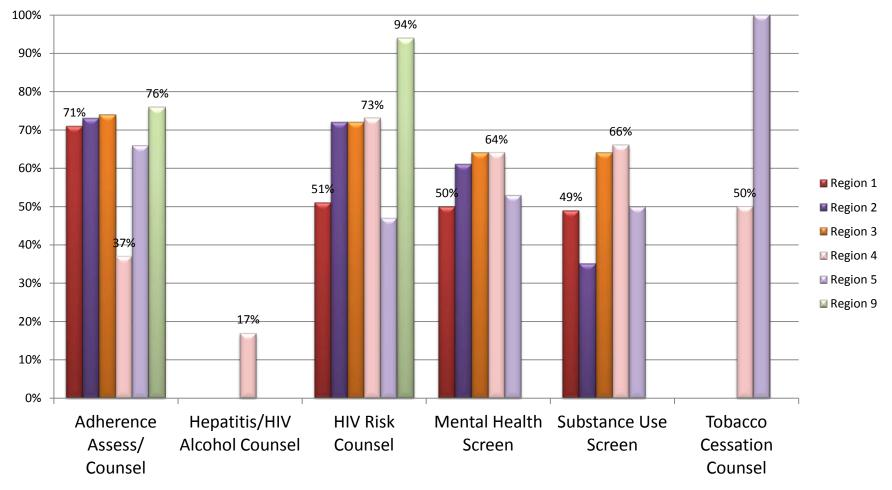
















Areas for Improvement

• Critical areas for performance

Measures	March 2012	July 2012
Medical Visits	82%	80%
Viral Load Suppression	71%	73%
Antiretroviral Therapy/AIDS	92%	95%
Antiretroviral Therapy/Pregnant Women	96%	98%
PCP Prophylaxis	79%	80%
Cervical Cancer Screening	49%	46%





Areas of Low Performance: National

Measure	March 2012	July 2012		
Cervical CA screening	49%	46%		
Hepatitis B Vaccination	45%	45%		
Oral Exam	24%	17%		
Hepatitis/HIV Alcohol Screening	54%	17%		





Areas of Low Performance: Regional

	Region 1	Region 2	Region 3	Region 4	Region 5	Region 6	Region 7	Region 8	Region 9	Region 10
Oral Exam			V			V				
Cervical CA screening	L .					6	•			
Hepatitis B Vaccination				•		•				
Chlamydia/ Gonorrhea Screening										
Hepatitis B screening								•		
Adherence Assessment and Counseling										





Moving toward Improvement

- Resources to help improve scores
- Challenges in the measure definitions
- Data collection
- Measures with challenging intervention strategies
 - Oral Exam
 - Hepatitis B Vaccination





Contact Information

Tracy Matthews, RN, MHA Clinical Unit, Director 301-443-7804 tmatthews@hrsa.gov www.hab.hrsa.gov