AETC Training Webinar

The Ryan White HIV/AIDS Program's (RWHAP) Part F AIDS Education and Training Center

June 27, 2023

Hilary Mitchell

Senior Research Associate



Ruchi Mehta, MPH

Project Director



Latoya Goncalves, MPH

Health Statistician



1

Welcome to today's Webinar. Thank you so much for joining us today! My name is Hilary, and I'm a member of the Ryan White Data Support team, one of several groups engaged by HAB to provide training and technical assistance to recipients for the Ryan White HIV/AIDS Program Part F AIDS Education and Training Center or AETC Report.

I'm joined today by some other members of the AETC team, and I'll let them introduce themselves. We'll start with Ruchi. And now Latoya.

Disclaimer

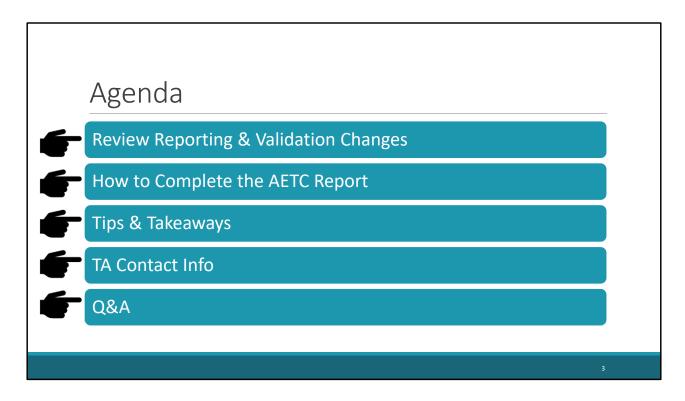
Today's webinar is supported by the following organizations and the contents are those of the author(s) and do not necessarily represent the official views of, nor an endorsement by, the Health Resources and Services Administration (HRSA), the U.S. Department of Health and Human Services (HHS), or the U.S. government.

The DISQ Team is comprised of CAI, Abt Associates, and Mission Analytics and is supported by HRSA of HHS as part of a cooperative agreement totaling \$4,000,000.00.

DSAS (Ryan White Data Support) is comprised of WRMA, CSR and Mission Analytics and is supported by HRSA of HHS as part of a contract totaling over \$7.2 Million.

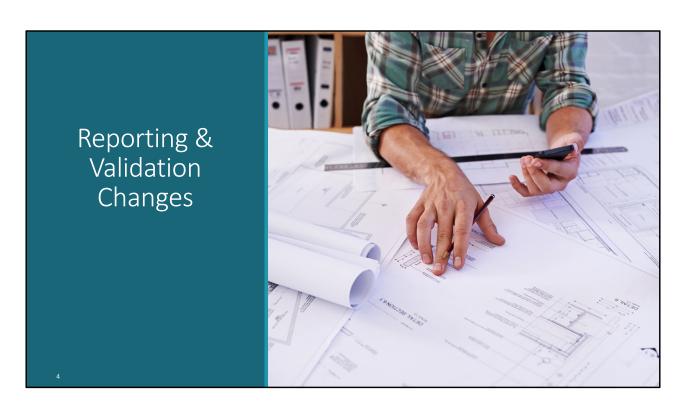
2

Thank you both. Before we get started, just a reminder today's webinar is supported by the organizations shown on the slide, and the contents are those of the author(s) and do not necessarily represent the official views of, nor an endorsement, by the Health Resources and Services Administration, the U.S. Department of Health and Human Services, or the U.S. Government.

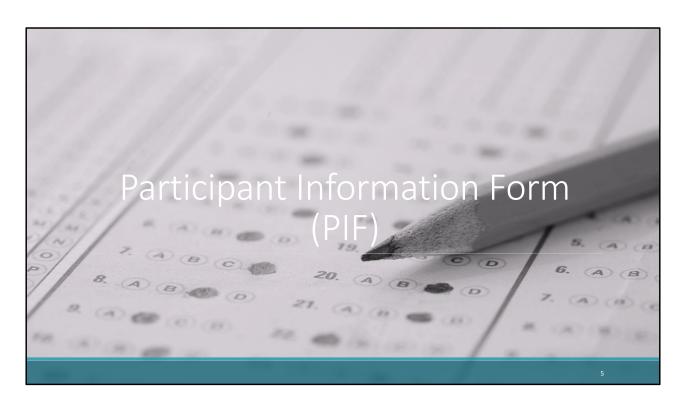


For today's meeting Agenda:

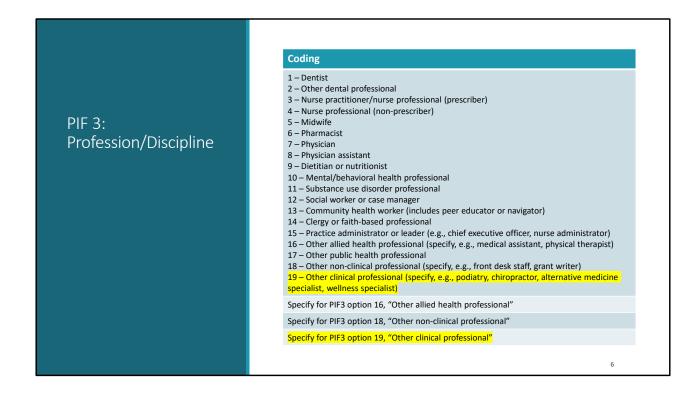
- 1. We'll start **** by going over the Reporting Changes in the Participant Information Form (PIF) and Event Record (ER) including one change in the Participant List (PL). We'll also discuss the corresponding validation changes.
- 2. Then **** we'll go over step-by-step directions for how to complete the AETC Report
- 3. Followed **** by some Tips & Takeaways to help with this year's submission
- 4. Finally, **** we'll go over the TA resources available to assist you during the submission period
- 5. And wrap up **** today's meeting with a Q&A session.



As mentioned, we'll start with the reporting & validation changes.



We'll begin with changes to the Participant Information Form, commonly called the PIF.



For PIF3 Profession/Discipline - "Other clinical professional" is a new response option and a new corresponding "specify" field has been added.

Note: Specify responses cannot be left blank if the corresponding response is indicated. It will generate an error validation.

13 – Teacher/faculty 14 – City, local, state government employee 15 – Federal government employee 16 – Other (specify) Specify for PIF4 option 16 "Other" PIF4_Specify Character	PIF 4: Primary Function Role	Field Description 1 – Administrator 2 – Agency board member 3 – Care provider/clinician – prescribes HIV treatment 4 – Care provider/clinician – does not prescribe HIV treatment 5 – Case manager 6 – HIV tester 7 – Client educator (includes navigator) 8 – Clinical/medical assistant 9 – Health care organization non-clinical staff (e.g., front desk) 10 – Intern/resident 11 – Researcher/evaluator 12 – Student/graduate student	Field Name PIF4	Coding
		11 – Researcher/evaluator 12 – Student/graduate student 13 – Teacher/faculty 14 – City, local, state government employee 15 – Federal government employee 16 – Other (specify)	PIF4_Specify	Character

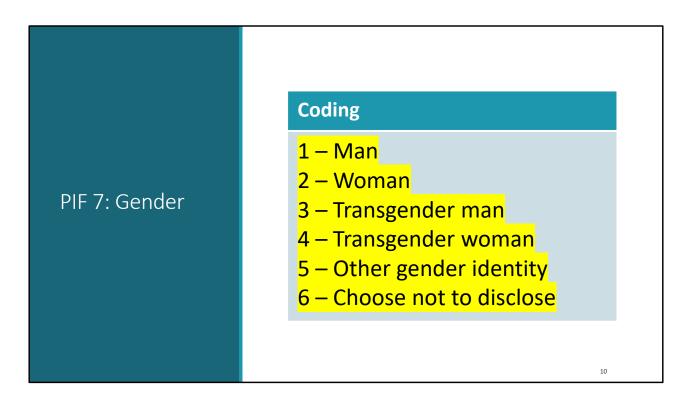
For PIF4 Primary Function Role - "City, local, state government employee" and "Federal government employee" are new response options. "Other/specify" was bumped to code 16.

PIF 5: Ethnicit	y PIF 6: Rac	е	
Coding	Field Description	Field Name	Coding
0 – No 1 – Yes	American Indian/Alaska Native	PIF6_01	0 – No 1 – Yes
2 – Choose not to disclose	Asian	PIF6_02	
	Black or African American	PIF6_03	
	Native Hawaiian or Other Pacific Islander	PIF6_04	
	White	PIF6_05	
	Choose not to disclose	PIF6_06	
	Other, specify	PIF6_07	
	Specify for PIF6 option 7 "Other"	PIF6_07_Specify	Characte

PIF 5 — Ethnicity now has a "choose not to disclose" response option, and PIF 6 - Race also has a "Choose not to disclose" option as well as an "Other" and corresponding "specify" option. Additionally, participants may now also select all races that apply in PIF 6 whereas previously respondents were limited to only select one race option.

l.	Ne	ew PIF6 V	alidations	
Row	Field	Condition	Message	Level
<mark>15.</mark>	PIF6_01- PIF6_07	The user reports a value that is not a number, OR, The user reports a number that is not "0" or "1".	The answer must be 0 or 1.	Error
<mark>16.</mark>	PIF6_07_Specify	The user reports a missing value after selecting the related option in PIF6.	The answer is required based on your input for PIF6.	Error
<mark>17.</mark>	PIF6_07_Specify	The user enters a response that is longer than 140 characters.	The answer cannot be longer than 140 characters.	Error
				9

This leads us to our first validation change. Due to the "select all that apply" change for PIF 6 – race reporting, there were some resultant updates to the programmed validations. The language for row 15 should look familiar to existing validations – namely, a 0 or 1 should be indicated for each possible response option. Row 16 & 17 relates to the new "specify" field – specifically if a 1 is indicated in the PIF6_07 specify – a character response must be indicated and cannot exceed 140 characters.

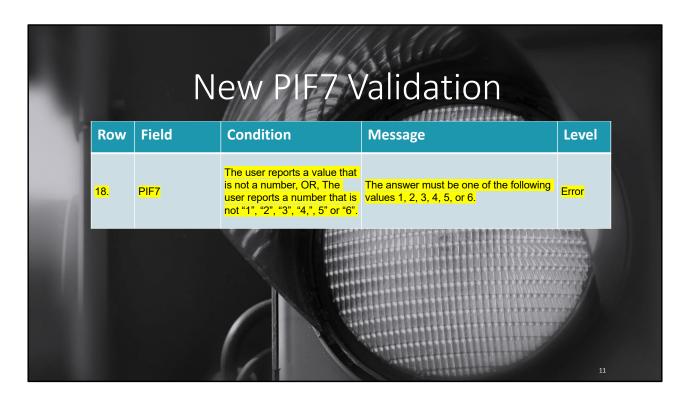


Moving on, the language and coding has changed for each of these PIF7 Gender response options.

Previously:

- 1 Female
- 2 Male
- 3 Transgender, male-to-female
- 4 Transgender, female-to-male
- 9 Other gender identity

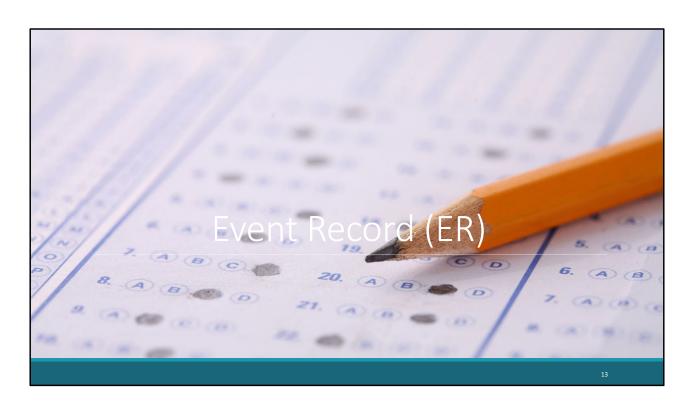
Keep in mind, the gender ordering did change, but after getting your input – it was decided to leave in the order shown.



Consequently, the Validation rules have been updated to look for the expanded response options for PIF7 Gender.

12 – Mental health clinic does not involve direct provision of 13 – STD clinic care or services to clients 14 – Substance use treatment center 25 – I am not working	PIF 8: Principal Employment Setting	Coding 1 – Academic health center 2 – Correctional facility 3 – Emergency department 4 – Federally qualified health center 5 – Family planning clinic 6 – HIV or infectious diseases clinic 7 – HMO/managed care organization 8 – Hospital-based clinic 9 – Indian health services/tribal clinic 10 – Long-term nursing facility 11 – Maternal/child health clinic	15 – Student health clinic 16 – Other community-based organization 17 – Pharmacy 18 – Military or veterans health facility 19 – Other federal health facility 20 – Private practice 21 – State or local health department 22 – Dental health facility 23 – Other primary care setting 24 – Principal employment setting
		clinic 10 – Long-term nursing facility 11 – Maternal/child health clinic 12 – Mental health clinic 13 – STD clinic 14 – Substance use treatment	 22 – Dental health facility 23 – Other primary care setting 24 – Principal employment setting does not involve direct provision of care or services to clients

For PIF8 Principal Employment Setting - "Dental health facility" is a new response option which means the subsequent response options have a new reporting code.



We'll now move on to changes to the Event Record, commonly called the ER.

	ER 3	Field Name	Coding
	Start Date	ER <mark>3_01</mark>	MM/DD/YYYY
ER 3: Event Date	End Date	ER3_02	MM/DD/YYYY
PL 3:	PL3	Field Name	Coding
Event Date	Start Date	PL <mark>3_01</mark>	MM/DD/YYYY
	End Date	PL3_02	MM/DD/YYYY

You must now indicate an event "end date" in ER3. The event "end date" should be greater than or equal to the "start date". This is also a change to PL3 event date the Participant List template, and it is the only PL change.

As a reminder, this change was captured in the most recent publication of the AETC Manual, Codebook, and CSV templates that are available for download on the AETC Target HIV page.

	New ER3 & PL3 Validations				
Row	Field	Condition	Message	Level	
38.	ER3_01, ER3_02	The Event Dates (ER3_01, ER3_02)		_	
105.	PL3_01, PL3_02	(PL3_01, PL3_02) are not reported in the correct date format.	The answer must be a valid date in format mm/dd/yyyy.	Error	
39.	ER3_01, ER3_02	The Event Dates (ER3_01, ER3_02) (PL3_01, PL3_02) does not fall within the reporting period (i.e., Event Date	The dates are not in the valid range for the Data	Error	
104.	PL3_01, PL3_02	occurs before the reporting period begins OR Event Date occurs after the reporting period ends).	Collection Period.	Liloi	
40.	ER3_01, ER3_02	The Event Dates (ER3 01, ER3 02)	Event Dates are required and must be a valid date	Error	
106.	PL3_01, PL3_02	(PL3_01, PL3_02) are missing.	(mm/dd/yyyy).	FIIOI	
41.	ER3_01, ER3_02	The user reports an event start date that occurs after or before the event	The event end date should be greater than or equal to	Error	
107.	PL3_01, PL3_02	end date.	the start date.	LITUI	
			111111111111111111111111111111111111111		

The changes to Event Dates for ER3 and PL3 resulted in some updates to the corresponding possible validations. I've grouped them for the purposes of this presentation, but please note they are distinct in the validation report as noted by the assigned row codes. The changes to these validations include the dates reported must be in the proper format specified in the Codebook, they must fall within the reporting period, and they must be a valid date. The only truly new validation is the event "end date" should be greater than or equal to the event "start date".

ER 5: Additional	Field Description	Field Name	Coding
Funding	None, MAI only (Skip to question 9)	ER5_01	<mark>0 – No</mark>
Sources	AETC Base Grant Funding	ER5_02	<mark>1 – Yes</mark>
	EHE (Skip to question 9)	ER5_03	
	BPHC collaboration funding (Skip to question 9)	ER5_04	
	Other	ER5_05	
	Specify for ER5 "Other" (Skip to question 9)	ER5_Specify	Character
			16

ER 5 Additional Funding Sources has been broken into individual field names and the coding has changed to a yes/no.

"CDC" and "CARES Act" are no longer available as funding sources. "None, MAI only" and "BPHC collaboration funding" are new response options.

١.	N	ew ER5 V	alidations	
Row	Field	Condition	Message	Level
44.	ER5_01	If the user selects "1" no other value should be selected due to existing skip pattern.	If ER5_01 is "1", then no other funding source should be selected.	Error
45.	ER5_01-ER_05	The user reports a value that is not a number, OR the user reports a number that is not "0" or "1".		Error
46.	ER5_05_Specify	The user reports a missing value after selecting the related option in ER5_05.	The answer is required based on your input for ER5_05.	Error
47.	ER5_05_Specify	The user enters a response that is longer than 140 characters.	The answer should not be longer than 140 characters.	Error
			444444444444	17

This change also means some changes to the corresponding validations. If "None, MAI only" is selected – an error will be returned if any other funding is reported. The other updates to Rows 45, 46, and 47 are a result of the additional reporting option of "BPHC" which resulted in recoding of the response options.

ER 6: AETC Base Gra ER 7: Clinic ID ER 8 : Health Profess		Ü		
ER 6: AETC Base Grant Funding Source		Field Na	me	Coding
Core Training and Technical Assistance (Ski	p to question 9)	ER6_01		0 – No 1 – Yes
Practice Transformation		ER6_02		ı – res
Interprofessional Education (Skip to questi	on 8)	ER6_03		
None, MAI only (Skip to question 9)		ER6_04		
ER 7: Clinic ID	Field Name		Coding	
Clinic ID Number (Report up to 30 IDs)	ER7_01 - ER7_3	0	Three-digit r	number between
ER 8: Health Professional Program ID	Field Name		Coding	
Health Professional Program ID Number(Report up to 5 IDs)	ER8_01 - ER8_0	<mark>5</mark>		umber between

ER6: "None, MAI only" is no longer a response option for AETC Base Grant Funding Source.

For those that indicated "Practice Transformation" in ER6 – You can now report up to 30 clinic IDs in ER7.

For those that indicated "Interprofessional Education" in ER 6 – You can now report up to 5 health professional program IDs in ER8. Again, previously, only one ID could be reported.

	Field Description	Field Name	Coding
	HIV prevention	ER15_01	0 – No
ER 15: Training	HIV testing and diagnosis	ER15_02	1 – Yes
Topics	Linkage/referral to HIV care	ER15_03	
	Engagement and retention in HIV care	ER15_04	
	Antiretroviral treatment and adherence	ER15_05	
	Management of co-morbid conditions	ER15_06	
	Rapid ART	ER15_07	
	Other	ER15_08	
	Specify for ER15_08 response option	ER15_08_Specify	Character
			19

For ER15 Training Topics, "Rapid ART" is a new response option.

"Other" and "specify" were renumbered accordingly.

ER 16: HIV	Field Description	Field Name	Coding
Prevention Topics	Behavioral prevention	ER16 01	0 – No
	Harm reduction/safe injection	ER16_02	1 – Yes
	HIV transmission risk assessment	ER16_03	
	Postexposure prophylaxis (PEP, occupational and non-occupational)	ER16_04	
	Preexposure prophylaxis (PrEP)	ER16_05	
	Prevention of perinatal transmission	ER16_06	
	Treatment as prevention (e.g., U=U)	ER16_07	
	Other biomedical prevention	ER16_08	
	Sexual health history taking	ER16_09	

For ER16 HIV Prevention Topics, "Sexual health history taking" is a new response option.

ER 18: Primary	Field Description	Field Name	Coding
	Osteoporosis	ER18_13	0 – No
Care and Co- Morbidities Topics (Cont.)	Pain management	ER18_14	1 – Yes
	Palliative care	ER18_15	
	Primary care screenings	ER18_16	
(Cont.)	Reproductive health, including preconception planning	ER18_17	
	Sexually transmitted infections	ER18_18	
	Substance use disorders, not including opioid use	ER18_19	
	Opioid use disorder	ER18_20	
	Tobacco cessation	ER18_21	
	Tuberculosis	ER18_22	
	Health or wellness maintenance	ER18_23	
	Coronavirus disease 2019 (COVID-19)	ER18_24	
	Other (specify)	ER18_25	
	Specify for ER18_25 response option	ER18_25_Specify	Character

The next change was to ER18 - Primary Care and Co-Morbidities Topics. This question has several response options, so I couldn't display them all on one slide. However, the changes to this item are at the end of the question. Specifically, the additional options are "Health or wellness maintenance" and "COVID-19", which means "other" and "specify" have been renumbered.

ER 19: Issues Related to Care of People with	Field Description	Field Name	Coding
HIV Topics	Health literacy	ER19_01	0 – No
THV TOPICS	Low English proficiency	ER19_02	1 – Yes
	Stigma or discrimination	ER19_03	
	Stress management/resiliency	ER19_04	
	Other	ER19_05	
	Specify for ER19_05 response option	ER19_05_Specify	Character
			22

For ER19 Issues Related to Care of People with HIV Topics, "Cultural competence" and "motivational interviewing" are no longer response options. "Stress management/resiliency" and "other" with a "specify" field are new options. Consequently, the coding changed for all responses.

Row	Field	Condition	Message	Leve
72.	ER19_05_Specify	The user reports a missing value after selecting the related option in ER19_05.	The answer is required based on your input for ER19_05.	Error
73.	ER19_05_Specify	The user enters a response that is longer than 140 characters.	The answer should not be longer than 140 characters.	Error

Now that Issues Related to Care of People with HIV Topics has a "Specify" option, there are corresponding validations to ensure a specified response is provided and that it is under 140 characters.

	Field Name	Coding
Cultural competence/cultural humility	ER20_01	0 – No
Case management	ER20_02	1 – Yes
Community linkage	ER20_03	
Confidentiality/HIPAA	ER20_04	
Coordination of care	ER20_05	
Funding or resource allocation	ER20_06	
Health care coverage (e.g., Affordable Care Act, health insurance, exchanges, managed care)	ER20_07	
Legal issues	ER20_08	
Organizational infrastructure	ER20_09	
Organizational needs assessment	ER20_10	
	Case management Community linkage Confidentiality/HIPAA Coordination of care Funding or resource allocation Health care coverage (e.g., Affordable Care Act, health insurance, exchanges, managed care) Legal issues Organizational infrastructure	Case management ER20_02 Community linkage ER20_03 Confidentiality/HIPAA ER20_04 Coordination of care ER20_05 Funding or resource allocation ER20_06 Health care coverage (e.g., Affordable Care Act, health insurance, exchanges, managed care) Legal issues ER20_08 Organizational infrastructure ER20_09

For ER20 Health Care Organization or Systems Issues Topics, "Billing for services and payment models" is no longer a response option. It's been replaced with "cultural competence/cultural humility".

ER 20: Health	Field Description	Field Name	Coding
Care Organization	Patient-centered medical home	ER20_11	0 – No
or Systems Issues	Practice transformation	ER20_12	1 – Yes
Topics (Cont.)	Quality improvement	ER20_13	
ropies (cont.)	Team-based care (e.g., interprofessional training)	ER20_14	
	Telehealth	ER20_15	
	Use of technology (e.g., electronic health records)	ER20_16	
	Motivational interviewing	ER20_17	
	Gender-affirming care	ER20_18	
	Trauma-informed care	ER20_19	
	Other (specify)	ER20_20	
	Specify for ER20_20 response option	ER20_20_Specify	Character
			25

Additional changes for ER20 Health Care Organization or Systems Issues Topics include the addition of "Motivational interviewing", "gender-affirming care", and "trauma-informed care" as response options. Consequently, "other" and "specify" have been reassigned field names.

Row	Field	Condition	Message	Leve
74.	ER20_20_Specify	The user reports a missing value after selecting the related option in ER20_20.	The answer is required based on your input for ER20_20.	Error
75.	ER20_20_Specify	The user enters a response that is longer than 140 characters.	The answer should not be longer than 140 characters.	Error

Again, now that Health Care Organization or Systems Issues Topics has a "Specify" option, there are corresponding validations to ensure a specified response is provided and that it is under 140 characters.

ED 21. Target	Field Description	Field Name	Coding
ER 21: Target	Women	ER21_11	0 – No
Populations	Gay, lesbian, bisexual	ER21_12	1 – Yes
(cont.)	Transgender/non-binary/other gender	ER21_13	
	People experiencing homelessness	ER21_14	
	People with incarceration experience	ER21_15	
	Immigrants or refugees	ER21_16	
	U.SMexico border population	ER21_17	
	Rural communities	ER21_18	
	People who inject drugs (PWID)	ER21_19	
	Veterans	ER21_20	
	Other special populations (specify)	ER21_21	
	Specify for ER21_21 response option	ER21_21_Specify	Character
			27

ER21 – Target Populations is another item I couldn't display all of the available response options on one slide. But again, the changes are near the end of the question. The changes were the splitting up "Gay, lesbian, bisexual" and "transgender/non-binary/other gender" into 2 different response options and adding the additional response options of "People who inject drugs" and "Veterans". Due to these changes, the remaining fields were reassigned field names.

AETC Collaborators	MidAtlantic AETC Midwest AETC Mountain West AETC New England AETC Northeast/Caribbean AETC Pacific AETC South Central AETC Southeast AETC AETC National Coordinating Resource Center AETC National Clinicien Consultation Center National HIV Curriculum (NHC) Programs Building the HIV Workforce and Strengthening	ER22_01 ER22_02 ER22_03 ER22_04 ER22_05 ER22_06 ER22_07 ER22_08 ER22_09 ER22_10 ER22_11 ER22_11	0 – No 1 – Yes

For ER22 Other AETC Collaborators, "National HIV Curriculum (NHC) Programs" & "Building the HIV Workforce and Strengthening Engagement in Communities of Color (B-SEC) Project" are new response options. The other existing options were reassigned field names.

Formerly:

AETC National Coordinating Resource Center ER22_01 AETC National Clinician Consultation Center ER22_02

MidAtlantic AETC ER22_03
Midwest AETC ER22_04
Mountain West AETC ER22_05
New England AETC ER22_06
Northeast/Caribbean AETC ER22_07

Pacific AETC ER22_08

South Central AETC ER22_09 Southeast AETC ER22_10

23: Other erally Funded	Field Description	Field Name	Coding
g Centers	Addiction Technology Transfer Center (ATTC)	ER23_01	0 – No
orators	Area Health Education Center (AHEC)	ER23_02	1 – Yes
7146013	Capacity Building Assistance (CBA) Provider	ER23_03	
	Family Planning National Training Center	ER23_04	
	Mental Health Technology Transfer Centers (MHTTC)	ER23_05	
	Public Health Training Center (PHTC)	ER23_06	
	National Network of Prevention Training Centers of CDC (NNPTC)	ER23_07	
	TB Regional Training and Medical Consultation Center	ER23_08	
	Viral Hepatitis Education and Training Project	ER23_09	

For ER23 Other Federally Funded Training Centers Collaborators, "STD Clinical Prevention Training Center (PTC)" was replaced with "National Network of Prevention Training Centers of CDC (NNPTC)", but the field name remains the same.

	Field Description	Field Name	Coding
	AIDS services organization	ER24_01	0 – No
55 04 OH	Other community-based organization	ER24_02	1 – Yes
ER 24: Other	Community health center, including federally qualified health center funded by HRSA	ER24_03	
Collaborating	Correctional institution	ER24_04	
Organizations	Faith-based organization	ER24_05	
Organizations	Health professions school	ER24_06	
	Historically Black college or university	ER24_07	
	Hispanic-serving institution	ER24_08	
	Hospital or hospital-based clinic	ER24_09	
	RWHAP-funded organization, including subrecipients	ER24_10	
	Tribal college or university	ER24_11	
	Tribal health organization	ER24_12	
	Local/state health department	ER24_13	
	Federal partners (OASH, SAMHSA, etc.)	ER24_14	
	Research networks (CFAR, ACTG, etc.)	ER24_15	
	Academic institution	ER24_16	
	Other (specify)	ER24_17	
	Specify for ER24_17 response option	ER24_17_Specify	Character
			30

For ER24 Other Collaborating Organizations, "Local/state health department"; "Federal partners (OASH, SAMHSA, etc.)"; "Research networks (CFAR, ACTG, etc.)", and "Academic institution" are new response options. "Other" and "specify" were reassigned field names.

	Field Descriptions	Field	Coding
	Didactic presentations, in-person	Name ER25 01	Number between
	Didactic presentations, distance-based (live)	ER25_01	0000.00 and 9999.75
ER 25: Training	Didactic presentations, distance-based (archived)	ER25_02	Note that only valid decimal values are
Modality	Interactive presentations, in-person	ER25_03	.00,.25,.50, and.75
iviodality		_	
	Interactive presentations, distance-based (live)	ER25_05	
	Interactive presentations, distance-based (archived)	ER25_06	
	Communities of practice, in-person	ER25_07	
	Communities of practice, distance-based (live)	ER25_08	
	Clinical preceptorships, in-person	ER25_09	
	Clinical preceptorships, distance-based (live)	ER25_10	
	Clinical consultation, in-person	ER25_11	
	Clinical consultation, distance-based (live)	ER25_12	
	Technical assistance, in-person	ER25_13	
	Technical assistance, distance-based (live)	ER25_14	
	Coaching for practice transformation, in-person	ER25_15	
			31

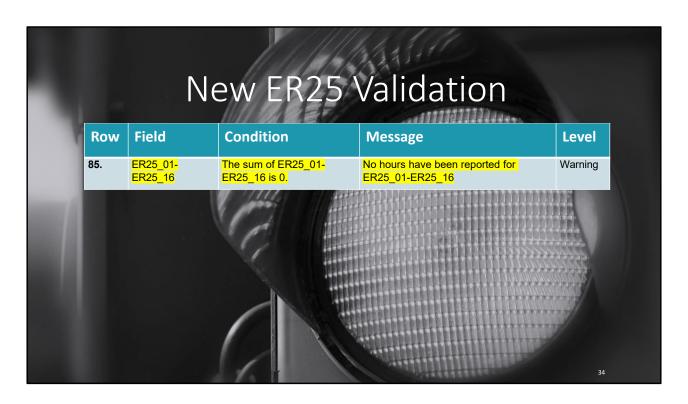
For ER25 Training Modality, "Interactive presentations, distance-based (archived)"; "Technical assistance, in-person"; and "Technical assistance, distance-based (live)" are new response options and subsequent fields were assigned new field names.

	Field Descriptions	Field Name	Coding
	Coaching for practice transformation, in- person start date	ER25_15_Coaching_Start_Date	(MM/DD/YYYY)
ER 25: Training	Coaching for practice transformation, in- person end date	ER25_15_Coaching_End_Date	(MM/DD/YYYY)
Modality (Cont.)	Coaching for practice transformation, in- person # of sessions	ER25_15_Num_of_Coaching_Sessions	Three-digit number between 000-999
	Coaching for practice transformation, distance-based (live)	ER25_16	Number between 0000.00 and 9999.75 Note that only valid decimal values are .00,.25,.50, and.75
	Coaching for practice transformation, distance-based (live) start date	ER25_16_Coaching_Start_Date	(MM/DD/YYYY)
	Coaching for practice transformation, distance-based (live) end date	ER25_16_Coaching_End_Date	(MM/DD/YYYY)
	Coaching for practice transformation, distance-based (live) # of sessions	ER25_16_Num_of_Coaching_Sessions	Three-digit number between 000-999
			32

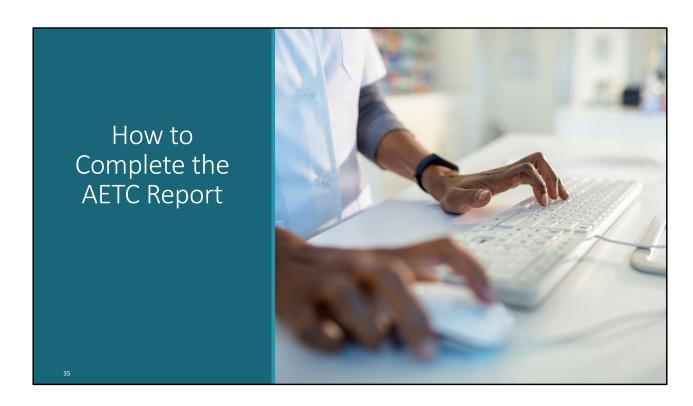
Continuing with the ER25 Training Modality table - All the "Coaching for practice transformation" fields are new. This was previously "Coaching for organizational capacity building".

	FR 25	. Training	g Modality	./	
		z. II all lillig	5 Modalit	у	
	Training and TA Modality	In-person	Distance-based (live)	Distance-based (archived)]
	Didactic presentations				
	Interactive presentations			Not applicable	
	Communities of practice			Not applicable	
	Clinical preceptorships			Not applicable	
	Clinical consultation			Not applicable	
	Coaching for organizational capacity building				
		Start date: / / MM/DD/YYYY	Start date: / / MM/DD/YYYY		
		End date: / / MM/DD/YYYY	End date: / / MM/DD/YYYY	Not applicable	
	Number of Sessions During this Period:				
				•	
	Training and TA Modality	In-Person	Distance-Based (Live)	Distance-Based (Archived)	1
	Didactic Presentations				1
	Interactive Presentations		•]
	Communities of Practice			Not applicable	
	Clinical Preceptorships			Not applicable	
New.	Clinical Consultation			Not applicable	
	Technical Assistance			Not applicable	
	Coaching for Practice Transformation				
		Start Date: / / MM/DD/YYYY	Start Date: / / MM/DD/YYYY	Not applicable	
		End Date: / / MM/DD/YYYY	End Date: / / MM/DD/YYYY	· · · · · · · · · · · · · · · · · · ·	
	Number of Sessions During This Period:				
					J

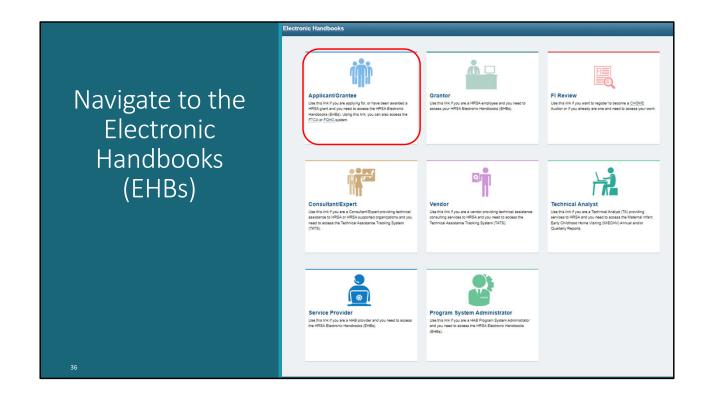
I'm a visual person – so I think it's easier to understand these changes when looking at the tables from the forms. A value may now be entered in "Distance-based (Archived)" for "Interactive Presentations." "Technical Assistance" and "Coaching for Practice Transformation" are new modality categories.

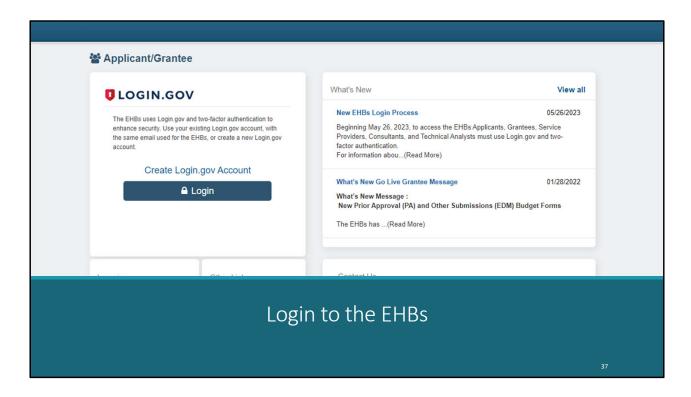


Due to the Training and TA Modality updates – the validations were updated to reflect the newly assigned field names. The truly new validation is row 85 that verifies a value greater than 0 was reported in at least one of the modalities.

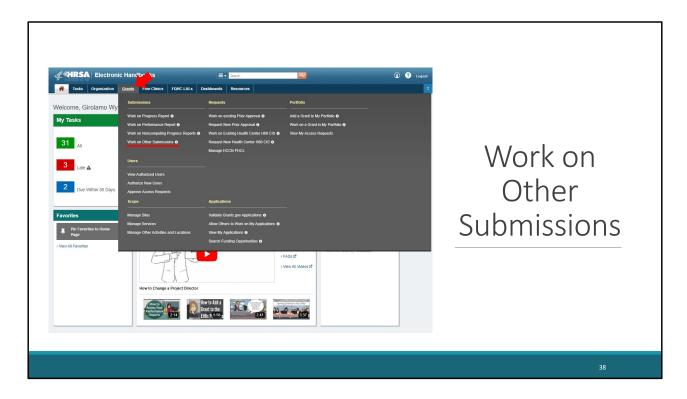


That concludes the changes for the 2022-23 reporting. Now let's discuss how to report the data in the system.

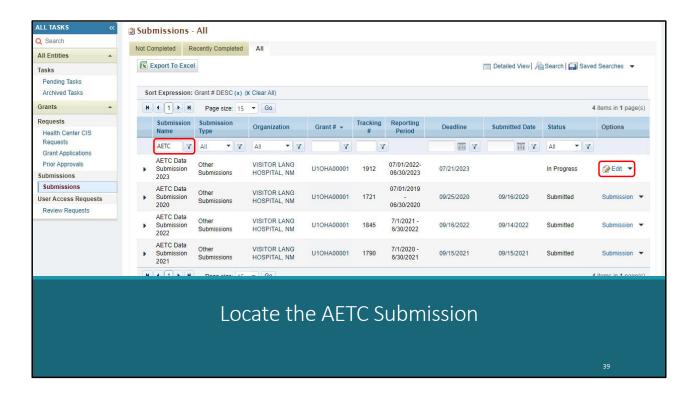




Login to the EHBs

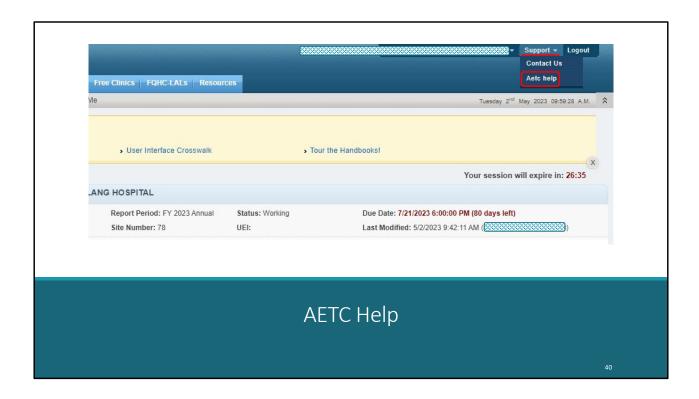


The EHBs home page will appear in the main window. Hover your mouse **** over the "Grants" tab to expand the Grants menu. Select **** the "Work on Other Submissions" link under the Submissions heading.

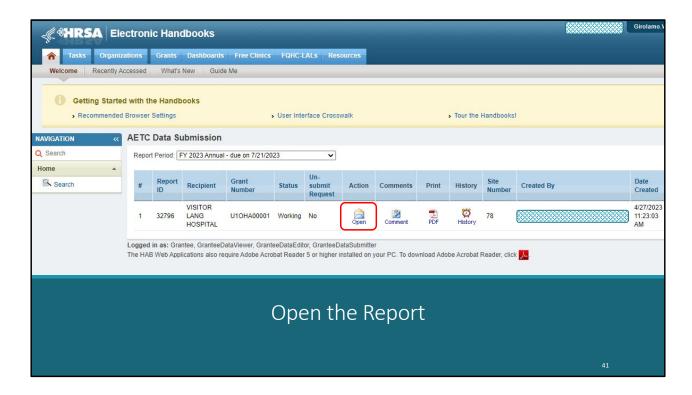


Locate the submission named "AETC Data Submission 2023" on the submissions list. Select **** the "Edit" link on the right side of the page on the same row. When accessing this report for the first time, this link will say, "Start".

Additionally, you may need to filter **** your results if you're having trouble locating your report on the page. As shown here, I've entered "AETC" into this field to show only AETC data submissions.

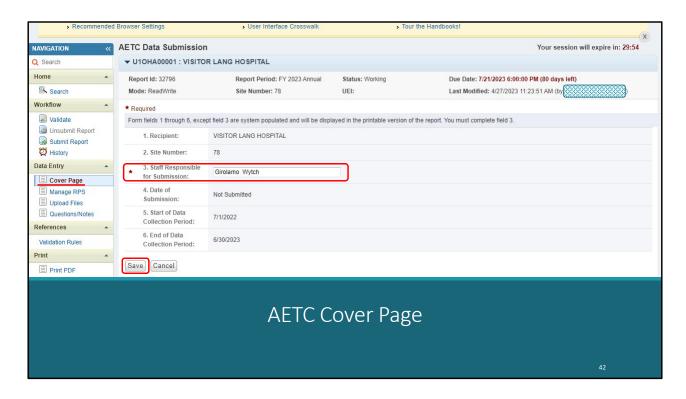


Before we get into how to report your data – I want to direct your attention to navigating to the AETC Help within the AETC Report. From the AETC Report, on the top right of the page click **** "Support" and on the drop-down banner click **** "AETC help". **** A new window will load with a wealth **** of information including a downloads page for downloading the CSV templates and other AETC materials.

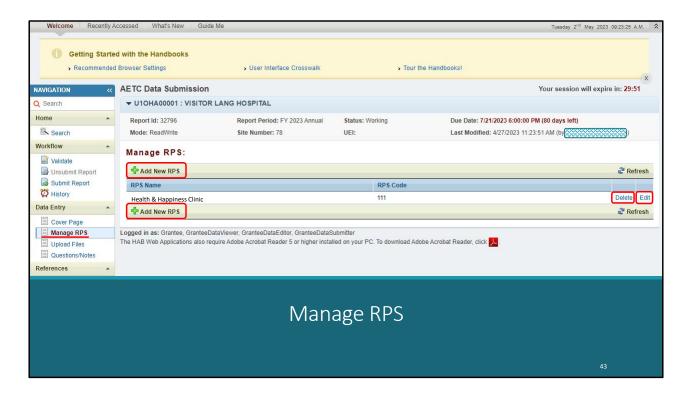


Okay – back to how to report the data.

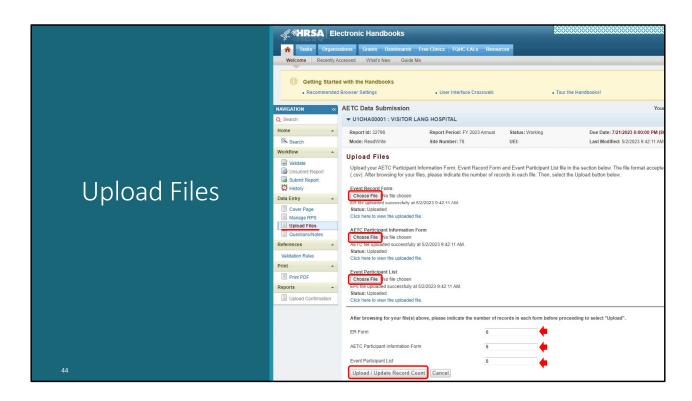
After selecting "Edit/Start from the EHBs submission pages – you'll automatically be directed to the AETC Data Submission page. Select **** the envelope icon. This icon will say "Start" or "Open" depending on if you've already accessed the report.



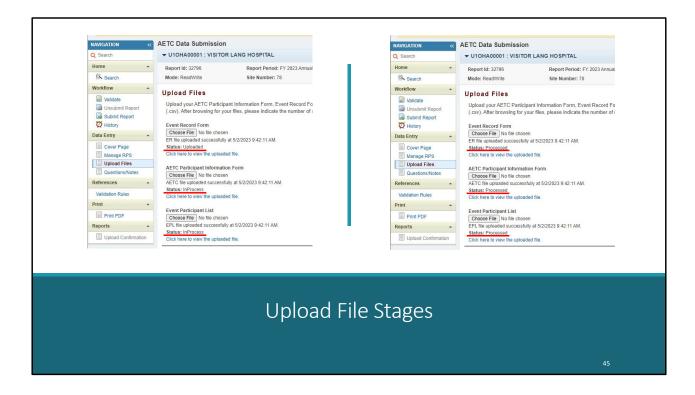
You'll be automatically directed to your report's Cover Page ****. Update the Staff Responsible **** for Submission if appropriate and click **** Save.



You'll then need to navigate to the Manage RPS **** section of the AETC report. On this page, you'll need to Add**** Edit**** or Delete**** Regional Partner Sites you collaborated with during the reporting period.

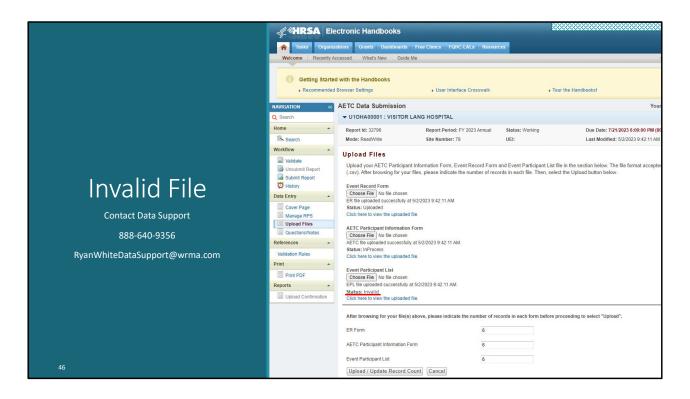


You'll then need to navigate to the Upload Files **** page of the AETC Report where you can upload your data files. To do so, select **** the ER, PIF, and PL files from your computer. Then indicate **** the number of records in each corresponding file. This is the number of rows in each file minus the header row. Then select **** Upload. The "Upload" link will say "Upload/Update Record Count" if you make changes to this page after the initial file upload as shown on this screenshot.

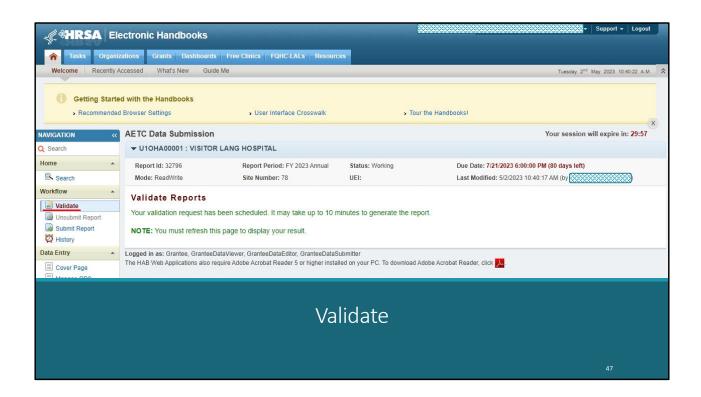


Please note – the files do not instantly process. These are 2 screenshots taken of the same file upload. You can see the files initially reflect as **** "Uploaded". As you refresh the page – the file status may change **** to "InProcess" and when the file is finally uploaded the status will show **** as "Processed".

It may take files 15 or more minutes depending on the file size and traffic on the website. You will not be able to view your validations until these files are fully processed.

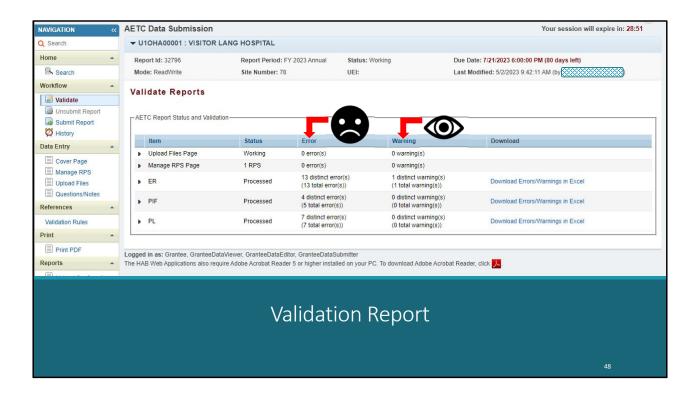


There is one additional potential file status – the dreaded "Invalid" **** file. This occurs when there are data in the file that do not meet the file schema. Because these files often have thousands of records, you are welcome to contact us here at Data Support, and we will escalate this issue to the system developers to troubleshoot why the file will not process. Alternatively, you may try to troubleshoot the data yourself if you have a hunch where the issue occurred, and if you're unsuccessful you can always contact us. Please be sure to copy your Project Officer on all communications.

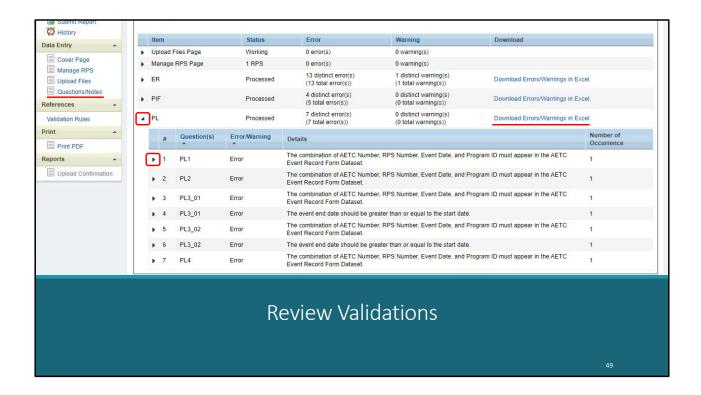


After the files have been successfully uploaded, you need to validate the report. To validate your report, click ****

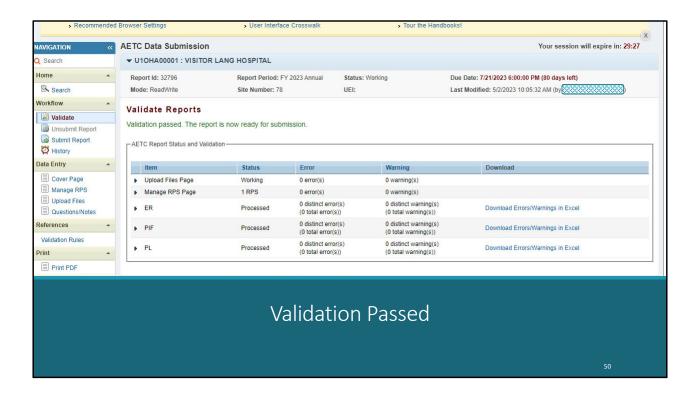
"Validate" on the left navigation panel. As with the file upload page, the validation report may take several minutes to generate. You may need to refresh the page several times to generate the report.



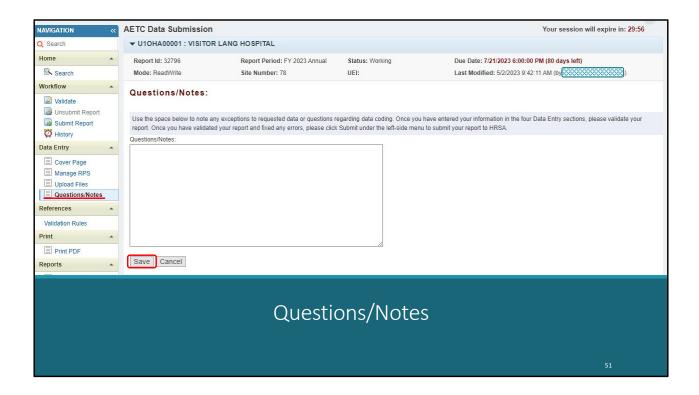
Eventually, you will see a validation report like this. If any Error(s) **** generate – these data must be fixed before the report can be submitted. Warning(s) **** indicate data that may need revision, so we encourage you to look them over to ensure the data are accurate. You can submit your report with warnings though. As you can see here – this report has several error validations.



There are a couple ways you can review the report validations. You can use the arrow icon to the left **** of each file. As you continue to expand, the validation report will indicate the row of the file where the error is being triggered. Alternatively, you can download the validations **** in Excel. After reviewing the data for accuracy, if you've determined the reported data are correct, but you're still receiving a warning validation – we request you enter a comment in the **** "Questions/Notes" section of the report explaining the data. I'll show this screen in a bit.

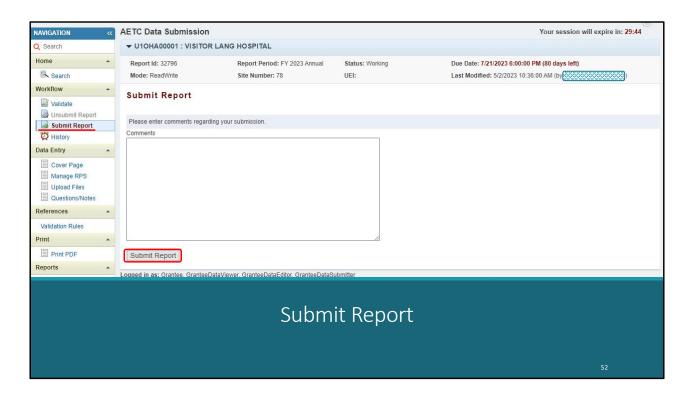


My hope for you is you get a clean validation report like shown here. But remember, if you do have warnings – you can submit with those in your validation report.



As mentioned, if there are warning validations in the report – it's encouraged that you enter a comment on the **** Questions/Notes page of the AETC Report. Additionally, you can enter other questions or comments in this section of the report. Be sure to **** Save each entry.

Please note, the information entered here is reviewed by HAB after the submission. This information helps interpret the data and better understand the data outliers.



After you've finished all the aforementioned steps – the last thing is to navigate **** to the Submit Report page. Here you will enter a comment regarding your submission and click **** Submit Report. You've completed your AETC Report.

Other/"Specify" fields cannot be left blank if the response option is indicated Other/"Specify" fields cannot exceed 140 characters Start early! Files take 15+ minutes to process Special characters are now allowed

Now that we've gone step by step for how to complete the report – lets discuss some Tips & Takeaways for completing the AETC Report.

First - **** Specify fields cannot be left blank if the corresponding response option is indicated. Your validation report will trigger an error and you won't be able to submit.

Additionally - **** Specify fields cannot exceed 140 characters

Maybe most importantly - **** Start early! Large files can sometimes take 15 or more minutes to process – and the busier the system, the slower it processes. Please don't wait until the last minute to complete your report.

Lastly - **** The special character issue of the past is no longer an issue. We've confirmed you can enter apostrophes, commas, parenthesis and other special characters in the participant ID fields as well as the specify fields.

Data Collection Period: July 1, 2022 – June 30, 2023	Deadline:
RWHAP AETC System Opens	Wednesday, July 12, 2023
RWHAP AETC Report Due	Tuesday, September 15, 2023

2022 AETC Submission Timeline

54

This brings us to the 2022 AETC Submission Timeline. The system will open for data entry on Wednesday, July 12. Please note the extended report deadline of Tuesday, September 15. We know many of you have overlapping reports and competing priorities, so with that in mind the report deadline has been moved to two weeks later than previously scheduled.

TA Resource	ontact Information Type of TA
Ryan White Data Support 888-640-9356 RyanWhiteDataSupport@wrma.com	AETC-related content and submission questions Interpretation of the AETC Instruction Manual & Codebook and HAB's reporting requirements Instructions for completing the AETC Report Data validation questions
The Data Integration, Systems, & Quality (DISQ) Team Data.TA@caiglobal.org Sign up for the DISQ listserv Submit a DISQ TA Request	 Data reporting requirements Extracting data from systems and reporting it using the required CSV schema Working with data systems to improve data management processes Data quality issues
EHBs Customer Support Center 877-464-4772 Submit an EHBs TA Request	 Electronic Handbooks (EHBs) navigation EHBs registration EHBs access and permissions EHB's Navigation
Target HIV https://targethiv.org/library/aids- education-and-training-centers	 AETC Data Collection Manual, Codebook, and Forms Contact information for each of these technical assistance resources

This presentation had a lot of information, so it's likely you may need additional support while completing your report. So let's review the technical assistance resources available to assist you during the AETC Submission.

The team I'm with - the Ryan White Data Support team - addresses AETC-related content, submission questions, interpretation of the AETC Instruction Manual and HAB's Reporting Requirements, instructions for completing the AETC Report, and data validation questions.

The DISQ Team addresses questions for those needing assistance in extracting data from their systems and reporting those data using the required CSV format; they also offer TA on the data reporting requirements and data quality issues.

The EHBs Customer Support Center provides assistance with the EHBs, including registration, access and permissions, and EHBs navigation.

If you are unsure of who to call, feel free to contact any one of the resources provided and they will be able to direct you to the appropriate place.

You can also find the contact information for each of these technical assistance resources on the TargetHIV website.



Connect with HRSA

To learn more about our agency, visit

www.HRSA.gov



Sign up for the HRSA eNews









Finally, to connect with and find out more about HRSA, check out HRSA.gov.

I'd like to take a moment thank everyone for joining us on today's presentation and I will move onto the Q&A portion of the webinar.