



Leveraging HRSA's Ryan White HIV/AIDS Program (RWHAP)
Data using the RWHAP Compass Dashboard to Expand the
Reach, Quality, and Impact of HIV Care and Treatment and
Eliminate Disparities in the RWHAP

Nicole Chavis, MPH
Pamela Klein, PhD
Demetrios Psihopaidas, PhD, MA
HIV/AIDS Bureau (HAB)

Vision: Healthy Communities, Healthy People



### **Agenda**

- Welcome
- RWHAP Data Overview & Project Introduction
- RWHAP Compass Dashboard
- Let's Hear from You! Interactive Feedback Session
- RWHAP Compass Dashboard Question & Answer
- Closing





### **Learning Objectives**

- Describe the role and impact of the RWHAP in advancing HIV care and treatment to improve health outcomes and reduce health disparities for people with HIV and affected communities.
- Describe how HRSA HAB is developing and improving tools for HAB staff, RWHAP recipients, and other key stakeholders to leverage data for decision-making.
- Identify disparities and opportunities in participant's own jurisdiction.













### **RWHAP Data Overview & Project Introduction**





















### Overview: Data from the RWHAP Services Report (RSR)

- Annual client-level data for clients who receive services from RWHAP-funded providers
- What information is collected?
  - Includes information about people who receive RWHAP services (RWHAP Clients)
  - At a minimum, collect demographic characteristics, services received, and clinical outcomes (the RWHAP Compass Dashboard presents viral suppression and retention in care)
- Who collects this information?
  - Service providers who are funded by RWHAP Parts A, B, C, and/or D
  - In 50 states, the District of Columbia, Guam, Puerto Rico, and the U.S. Virgin Islands
- RSR data are not Part-specific all data analyses include all clients served by Parts A, B, C, and D, regardless of the source of RWHAP funding
- In the RWHAP Compass Dashboard, data are presented at the national level and by state and by EMA/TGA

# Overview: Data from the AIDS Drug Assistance Program (ADAP) Data Report (ADR)

- Annual client-level data for clients enrolled in ADAPs
- What information is collected?
  - Includes information about people who received services through the RWHAP AIDS Drug Assistance Program ("ADAP Clients")
  - At a minimum, demographics, services received, medication information and client outcomes (viral suppression) for clients who receive medication assistance
- Who collects this information?
  - State AIDS Drug Assistance Programs (ADAP)
  - 50 states, the District of Columbia, Guam, Puerto Rico, and the U.S. Virgin Islands
- Data are presented at the national level and by state





### In 2021, the RWHAP served more than half a million people in the United States and 3 territories<sup>a</sup>

576,076 clients in 2021

MORE 500/ of people with diagnoses times.

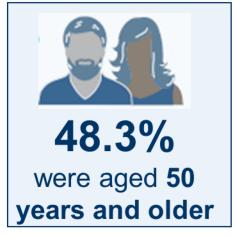
MORE 50%

the United States



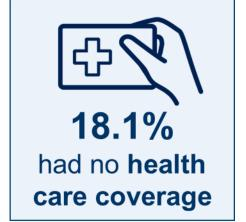
73.3% were racial/ ethnic minorities







were living at or below 100% of the Federal **Poverty Level** 

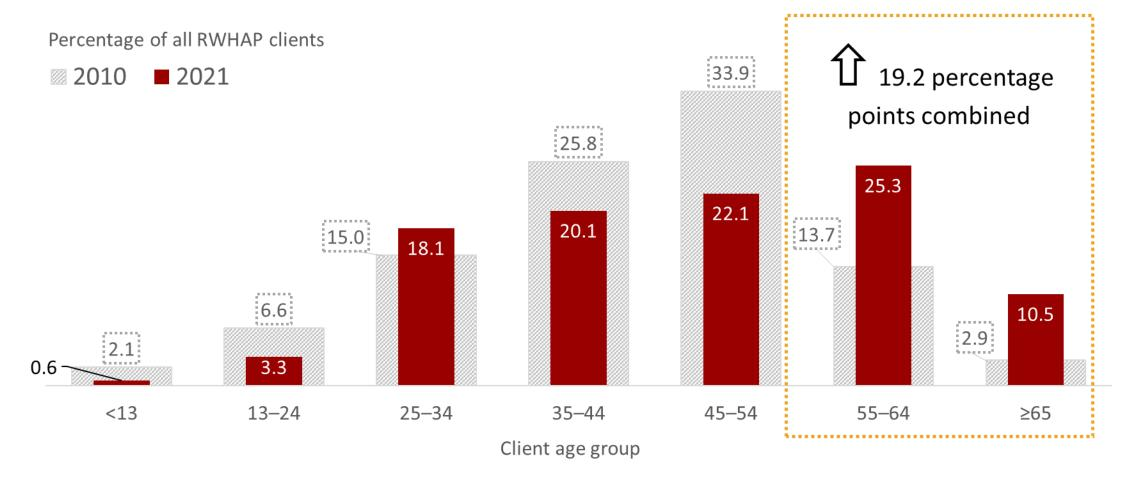




<sup>a</sup> Guam, Puerto Rico, and the U.S. Virgin Islands.



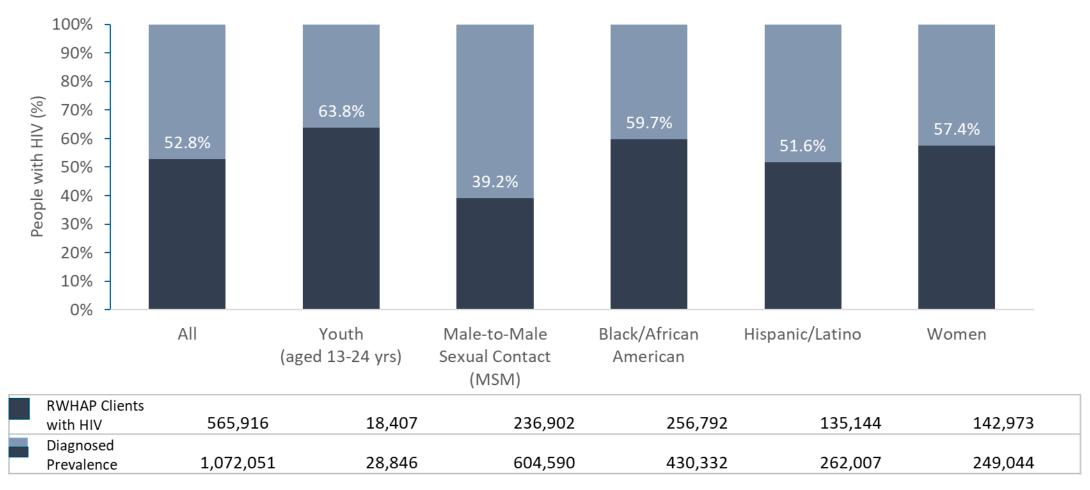
# The RWHAP population is aging: from 2010 through 2021, the percentage of clients aged 55 years and older grew by 19 percentage points







# RWHAP Clients (non-ADAP) in 2021 as a Proportion of All People with Diagnosed HIV at Year-End 2020





Data Sources:

RWHAP clients: HRSA. RWHAP Annual Client-Level Data Report, 2021 [Table 1b]. Does not include AIDS Drug Assistance Program data.

Diagnosed HIV Prevalence: CDC. HIV Surveillance Report, 2020 [Table 15b]; vol. 33. Published May 2022. <a href="https://www.cdc.gov/hiv/library/reports/hiv-surveillance.html">https://www.cdc.gov/hiv/library/reports/hiv-surveillance.html</a>



#### **RWHAP Outcome Measures**

### Viral suppression

Viral suppression was calculated among people with HIV who had at least one OAHS visit and at least one viral load test during the measurement year. Viral suppression was defined as a most recent viral load test result of <200 copies/mL.

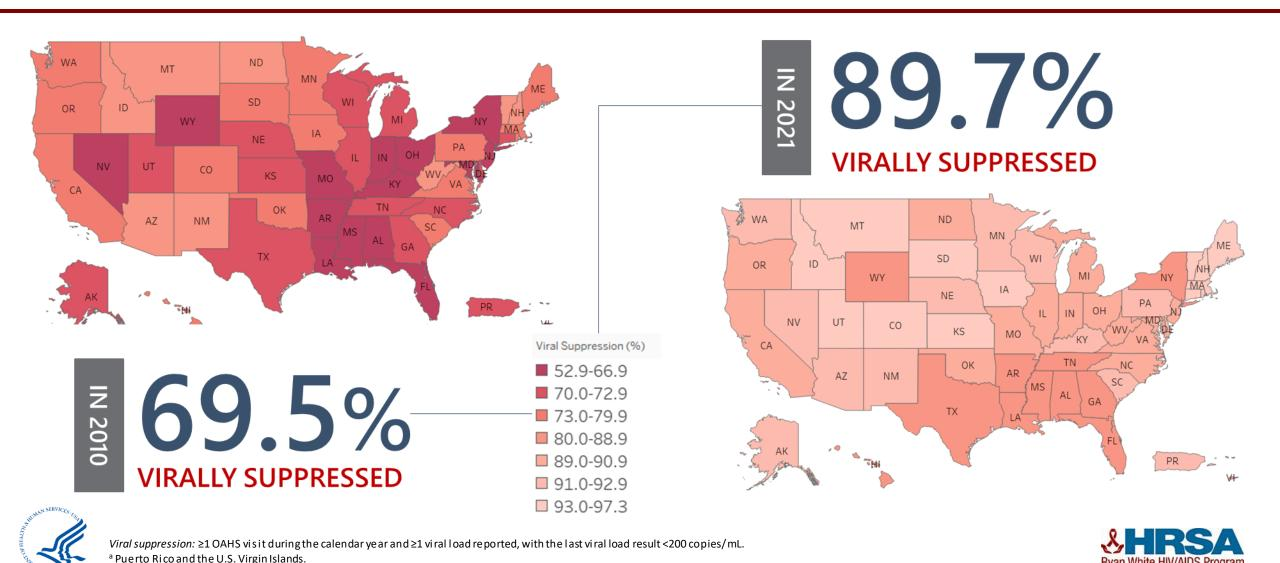
#### Retention in care

Retention in HIV medical care was defined as people with HIV who had at least one OAHS visit by September 1 of the measurement year, with a second visit at least 90 days after.

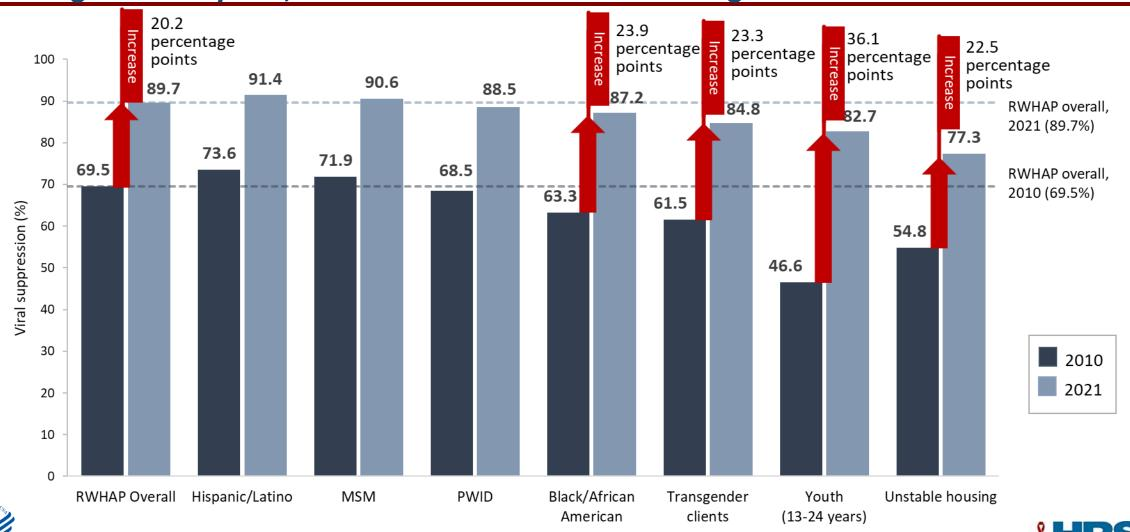




# Viral Suppression among RWHAP Clients, by State, 2010 and 2021—United States and 2 Territories<sup>a</sup>



Significant progress has been made in viral suppression among priority populations, but inequities remain, particularly among Black/African American clients, transgender clients, youth aged 13–24 years, and clients with unstable housing.



### TELLING THE STORY

Information in 68 RSR annual report tables integrated across 9 interactive dashboards

Visual Vocabulary – leverage full spectrum of tableau's capabilities

Priority Populations helped us tell a more compelling story and reframe the data

### INCORPORATING FEEDBACK

Project Officer (PO) Workshop –
Comparisons of EMA/TGA, States,
and National views are important to
PO's and HRSA stakeholders

Benchmarking - How do we create a meaningful use of the standardized data alongside the observed data? - Provide a performance snapshot for users


### LIVING THE BROADER CONTEXT

Each dashboard has multiple ad hoc capabilities (with filtering) – this isn't one story, it's thousands of stories

Each data point is a person, is a life, is a story

Embraced some of the new 21st Century IDEAS Act for colors, accessibility, and design standards

EHE Goals - Framing the data with the EHE in mind









### **Your Contributions!**






The dashboard was developed with extensive input and collaboration from:

- RWHAP Parts A, B, C, and D recipients and subrecipients,
- federal and non-federal staff, and
- HRSA HAB Project Officers.





#### **HRSA HAB Data Resources**



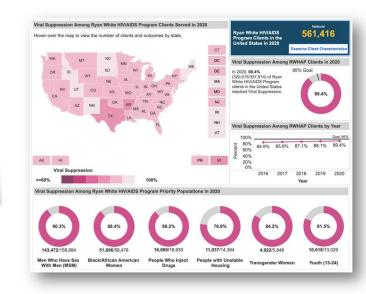
**Data Reports** 

Interactive data visualization dashboard



Slide decks







https://ryanwhite.hrsa.gov/data





# **HRSA RWHAP Compass Dashboard**





# **Dashboard Home Page**





#### Ryan White HIV/AIDS Program Compass Dashboard

Home

Understand Outcomes, Demographics, and Performance for Years 2010-2021

Compare RWHAP data by year, state, and jurisdiction



Impact of the RWHAP



Characteristics of **RWHAP Clients** 



Performance Benchmarking by Iurisdiction

#### Explore Data on Priority Populations for Years 2010-2021

Compare and analyze data by gender, race, transmission category, age, and other factors



Outcome Measures by Age



Outcome Measures by Race/Ethnicity



Outcome Measures by **Housing Status** Transmission Category

#### RWHAP Services Received for Years 2010-2021

Explore the services provided

RWHAP AIDS Drug Assistance Program (ADAP) for Years 2014-2021

Explore the ADAP data

ADAP Client

Characteristics

through RWHAP



RWHAP Services Received







### Let's Hear from You!

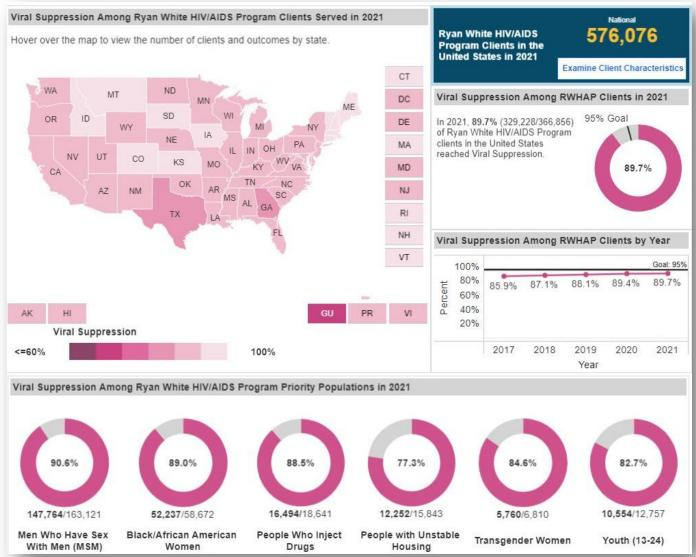
- What state/territory are you from?
- What is your role in your organization?
- Prior to today, have you heard of the RWHAP Compass Dashboard?





# Impact of the RWHAP



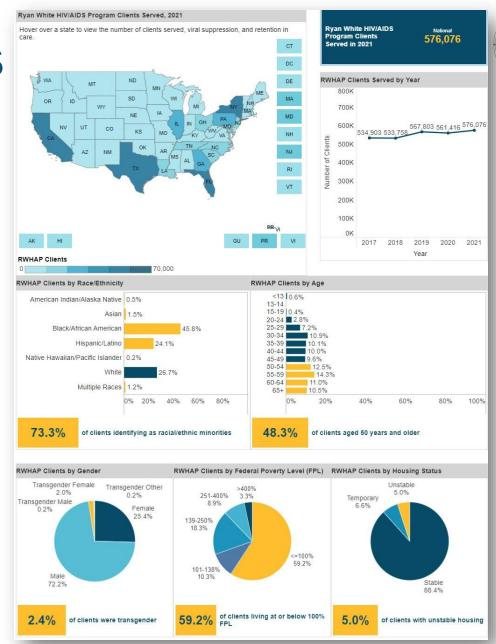






# **Characteristics**of RWHAP Clients









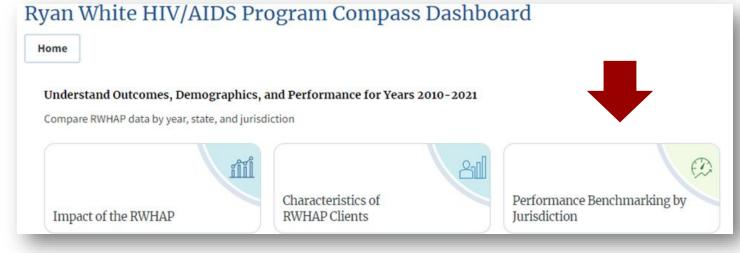




# Jurisdictional Benchmarking







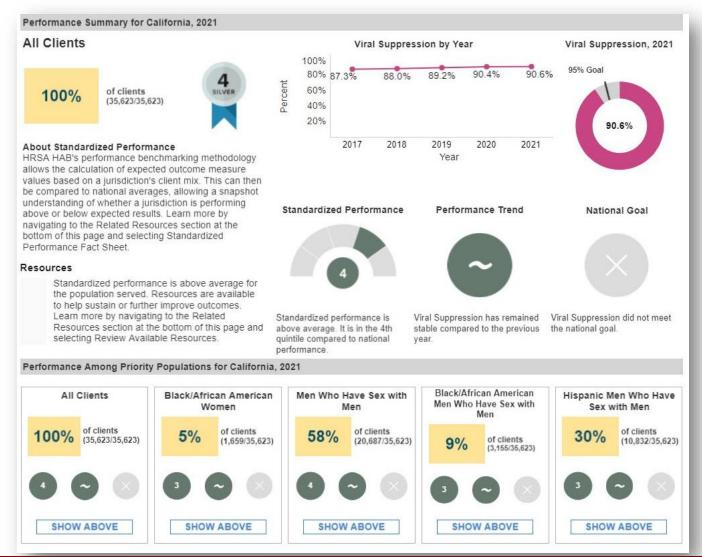






# **Benchmarking Performance by Jurisdiction**





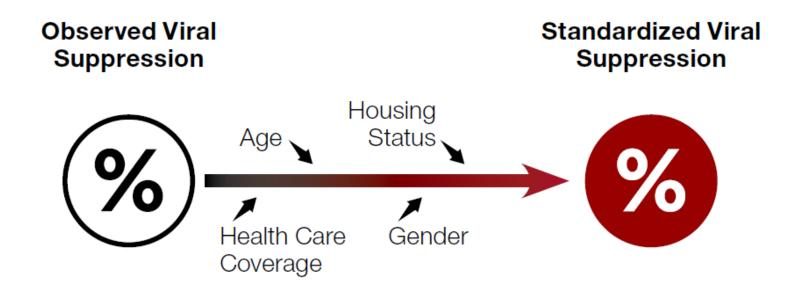






### **Creating Like-Comparisons**





Note: This mix of demographic characteristics was selected by a technical expert panel and based on previous work by the Centers for Medicare & Medicaid Services.



# Performance Rank for Each Jurisdiction











# How to Use Jurisdictional Benchmarking



#### You can:

- See a full picture of what is happening within a jurisdiction
  - All providers within metro area
  - All providers within state
- Inform discussions about the broad RWHAP landscape within a jurisdiction
- Identify resources to improve clinical outcomes
- Drive jurisdiction-level planning
- Use observed and standardized values in complementary ways

#### **NOTES OF CAUTION**

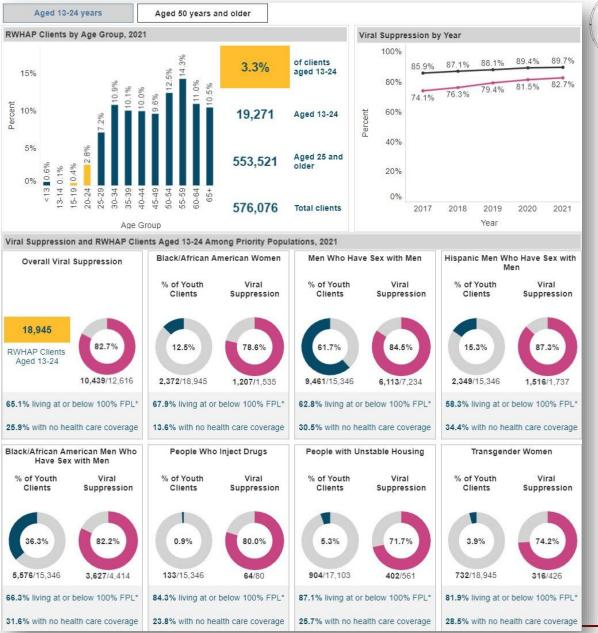
- Remember: RSR data are not Part-specific
- Do not use benchmarking results to measure RWHAP Part A or Part B recipient performance
- Jurisdictional benchmarking results reflect <u>all</u> clients served within a jurisdiction





# Outcome Measures by Age











# Outcome Measures by Race/Ethnicity









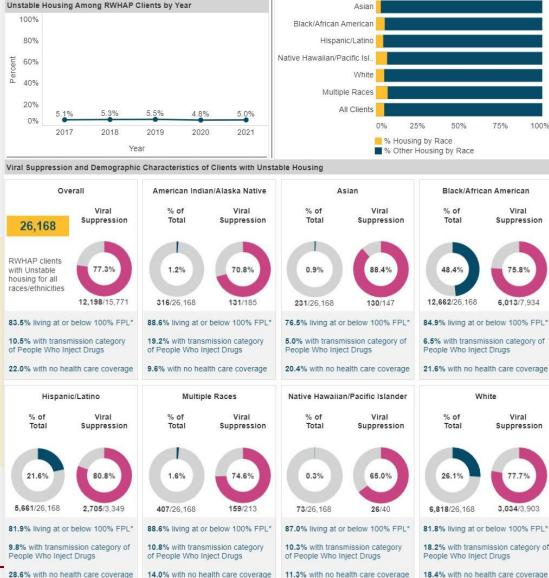


# **Outcome** Measures by Housing **Status**











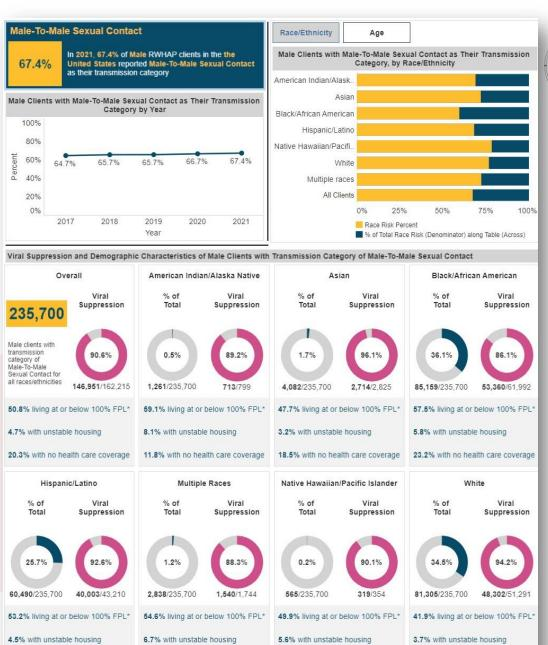
HEALTH RESOURCES & SERVICES ADMINISTRATION

RYAN WHITE HIV/AIDS PROGRAM

# Outcome Measures by Transmission Category







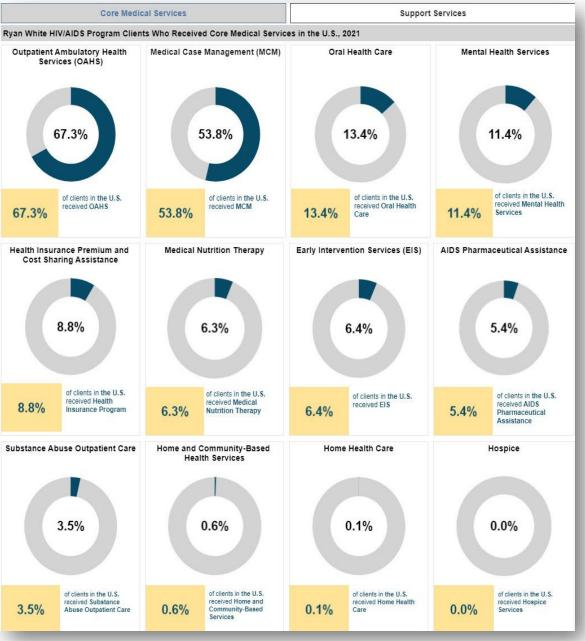
15.3% with no health care coverage





### RWHAP Services Received









# ASSISTANCE Program Client Characteristics ASSISTANCE Program Client ADAP Clients by ADAP Cli













### Interactive Feedback Session





### Let's Hear from You!

- How do you access RWHAP and/or ADAP data in your jurisdiction?
  - I use an internal data tracker
  - I use my jurisdiction's surveillance/data report
  - RSR/ADAP annual data report
  - RWHAP Compass Dashboard
  - Other







### Let's Hear from You! (cont.)



• How do you use data in your work?

 When you see the data dashboard, are there any data points that are most relevant for you?



### Let's Hear from You! - Rose, Bud, Thorn

 Rose – What is something you like about the dashboards?

 Bud – What is an area of opportunity for improvement to the dashboard?

• Thorn – What is something that <u>is not</u> working well with the dashboard?















### **RWHAP Compass Dashboard Q&A**





















### **Contact Information**

**Nicole Chavis, MPH** 

**Health Scientist** 

Email: nchavis@hrsa.gov

Pamela Klein, PhD

**Branch Chief** 

Email: <a href="mailto:pklein@hrsa.gov">pklein@hrsa.gov</a>

**Demetrios Psihopaidas, PhD MA** 

Implementation Science Team Lead

Email: <a href="mailto:dpsihopaidas@hrsa.gov">dpsihopaidas@hrsa.gov</a>

Evaluation, Analysis, and Dissemination Branch
Division of Policy and Data
HIV/AIDS Bureau (HAB)
Health Resources and Services Administration (HRSA)

Web: ryanwhite.hrsa.gov







#### **More Resources**

Support materials: <u>TargetHIV.org/RWHAPCompass</u>

- Quick Start Guide
- ★ User Guide
- **★ Standardized Performance Fact Sheet**

### **Providing Feedback**

Email address: <a href="mailto:RWHAPCompass@hrsa.gov">RWHAPCompass@hrsa.gov</a>





### **Connect with HRSA**

### Learn more about our agency at:

www.HRSA.gov



**FOLLOW US:** 





















### Thank you!



















