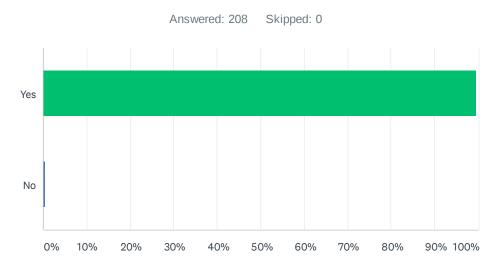
Q1 I agree to participate in the end+disparities ECHO Collaborative and understand the expectations for participation.



ANSWER CHOICES	RESPONSES	
Yes	99.52%	07
No	0.48%	1
TOTAL	20	80

Q2 Name of RWHAP recipient/subrecipient:

Answered: 180 Skipped: 28

Q3 Name of organization if different from recipient name:

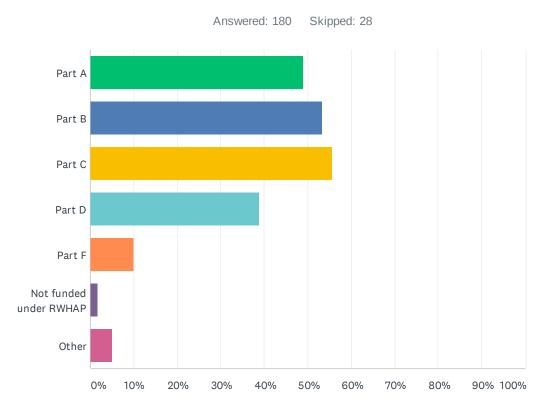
Answered: 62 Skipped: 146

Q4 Address:

Answered: 180 Skipped: 28

ANSWER CHOICES	RESPONSES	
Name	0.00%	0
Company	0.00%	0
Address	100.00%	180
Address 2	0.00%	0
City	100.00%	180
State	100.00%	180
ZIP	100.00%	180
Country	0.00%	0
Email Address	0.00%	0
Phone Number	0.00%	0

Q5 What RWHAP funding does your agency receive? (Check all that apply)

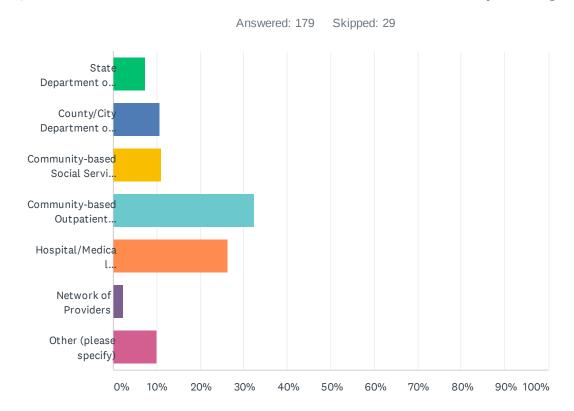


ANSWER CHOICES	RESPONSES	
Part A	48.89%	8
Part B	53.33% 9	6
Part C	55.56% 10	0
Part D	38.89% 7	0
Part F	10.00%	.8
Not funded under RWHAP	1.67%	3
Other	5.00%	9
Total Respondents: 180		

Q6 What is the number of unduplicated HIV clients served annually by your agency?

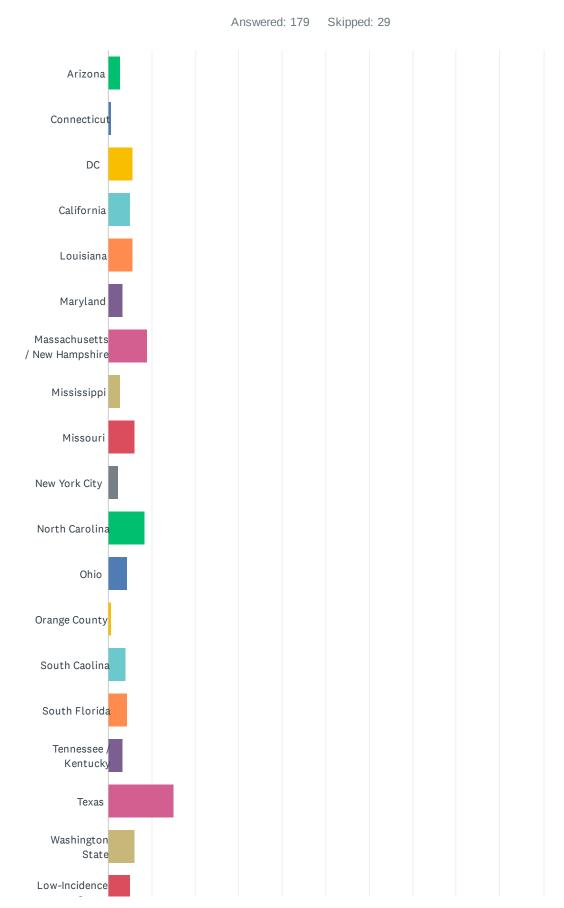
Answered: 180 Skipped: 28

Q7 Pick one model of service that best describes your agency:

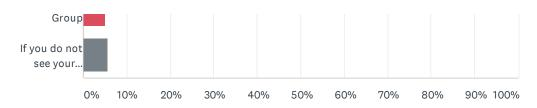


ANSWER CHOICES	RESPONSES	S
State Department of Health	7.26%	13
County/City Department of Health	10.61%	19
Community-based Social Service Provider	11.17%	20
Community-based Outpatient Ambulatory Primary Medical Care Clinic/Freestanding Clinic	32.40%	58
Hospital/Medical Center/University	26.26%	47
Network of Providers	2.23%	4
Other (please specify)	10.06%	18
TOTAL		179

Q8 Which Regional Group will you join?

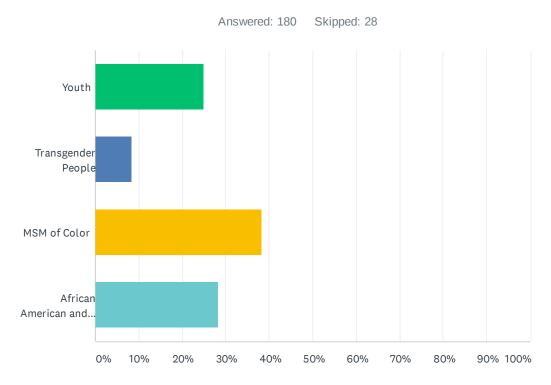


end+disparities ECHO Collaborative Individual Agency Registration



ANSWER CHOICES	RESPONSES	
Arizona	2.79%	5
Connecticut	0.56%	1
DC	5.59%	10
California	5.03%	9
Louisiana	5.59%	10
Maryland	3.35%	6
Massachusetts / New Hampshire	8.94%	16
Mississippi	2.79%	5
Missouri	6.15%	11
New York City	2.23%	4
North Carolina	8.38%	15
Ohio	4.47%	8
Orange County	0.56%	1
South Caolina	3.91%	7
South Florida	4.47%	8
Tennessee / Kentucky	3.35%	6
Texas	15.08%	27
Washington State	6.15%	11
Low-Incidence Group	5.03%	9
If you do not see your Regional Group listed, please enter it below	5.59%	10
TOTAL		179

Q9 Which HIV subpopulation will your agency tentatively focus its improvement efforts on? Please note that this does not have to be finalized until the start of Learning Session 1 (June 13-14).

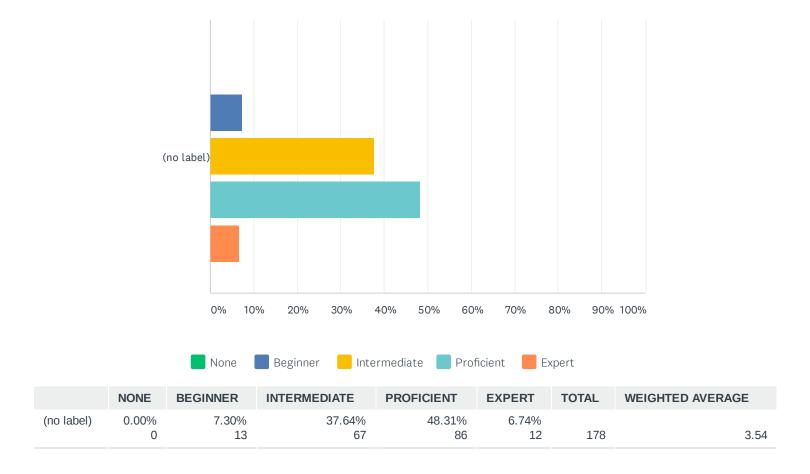


ANSWER CHOICES	RESPONSES	
Youth	25.00%	45
Transgender People	8.33%	15
MSM of Color	38.33%	69
African American and Latina Women	28.33%	51
TOTAL		180

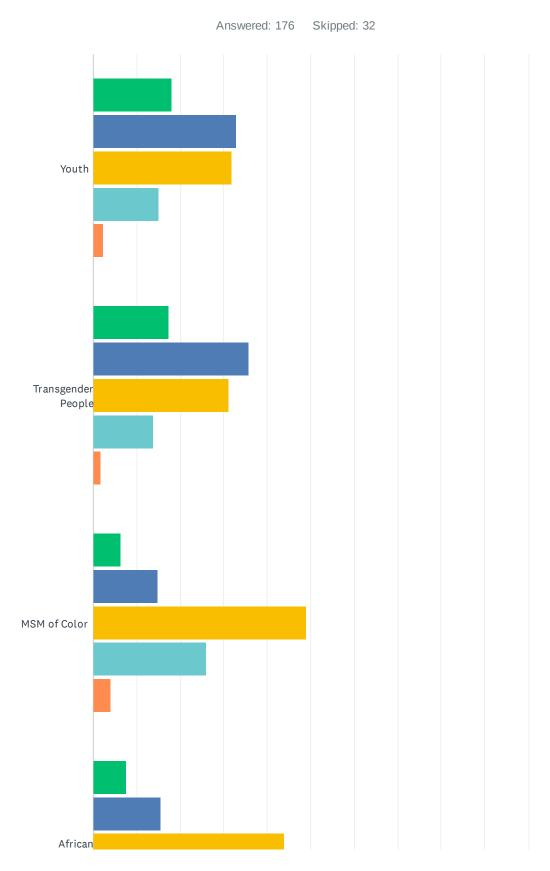
Q10 How do you rate your agency's level of experience in quality improvement?

Skipped: 30

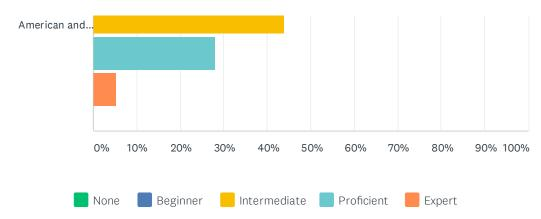
Answered: 178



Q11 How would you rate your agency's level of experience with quality improvement efforts in the following subpopulations targeted in this Collaborative?

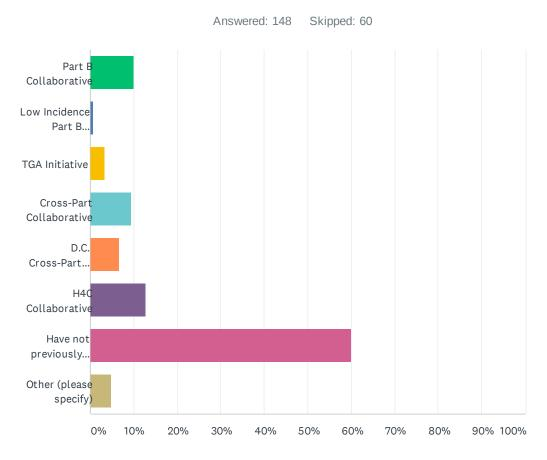


end+disparities ECHO Collaborative Individual Agency Registration



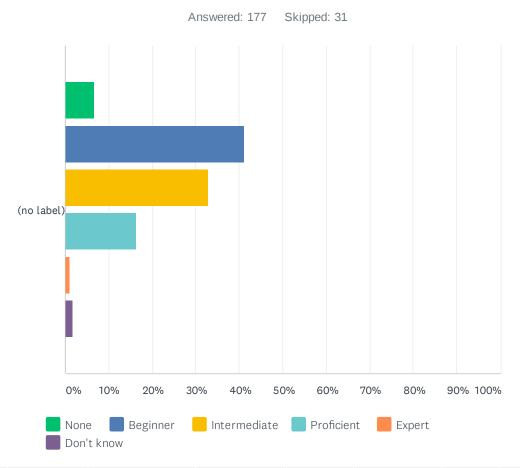
	NONE	BEGINNER	INTERMEDIATE	PROFICIENT	EXPERT	TOTAL	WEIGHTED AVERAGE
Youth	17.92% 31	32.95% 57	31.79% 55	15.03% 26	2.31% 4	173	2.51
Transgender People	17.34% 30	35.84% 62	31.21% 54	13.87% 24	1.73%	173	2.47
MSM of Color	6.32% 11	14.94% 26	48.85% 85	25.86% 45	4.02% 7	174	3.06
African American and Latina Women	7.43% 13	15.43% 27	44.00% 77	28.00% 49	5.14% 9	175	3.08

Q12 If your organization has participated in a past learning collaborative, which collaborative(s) was it? (Check all that apply)



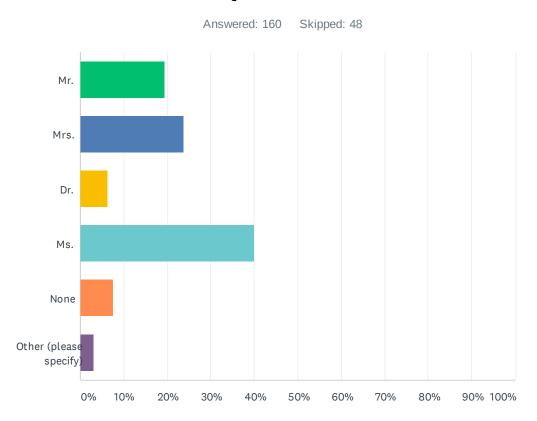
ANSWER CHOICES	RESPONSES	
Part B Collaborative	10.14%	15
Low Incidence Part B Collaborative	0.68%	1
TGA Initiative	3.38%	5
Cross-Part Collaborative	9.46%	14
D.C. Cross-Part Collaborative	6.76%	10
H4C Collaborative	12.84%	19
Have not previously participated/Do not know	60.14%	89
Other (please specify)	4.73%	7
Total Respondents: 148		

Q13 How would you rate your agency's understanding of the ECHO model?



	NONE	BEGINNER	INTERMEDIATE	PROFICIENT	EXPERT	DON'T KNOW	TOTAL	WEIGHTED AVERAGE	
(no	6.78%	41.24%	32.77%	16.38%	1.13%	1.69%	477		0.00
label)	12	73	58	29	2	3	1//		2.63

Q14 Prefix:



ANSWER CHOICES	RESPONSES	
Mr.	19.38%	31
Mrs.	23.75%	38
Dr.	6.25%	10
Ms.	40.00%	64
None	7.50%	12
Other (please specify)	3.13%	5
TOTAL		160

Q15 Pronouns:

Answered: 65 Skipped: 143

Q16 Full Name:

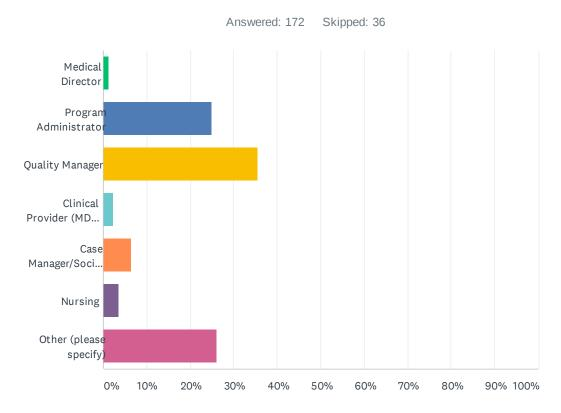
Answered: 172 Skipped: 36

Q17 Contact Information:

Answered: 172 Skipped: 36

ANSWER CHOICES	RESPONSES	
Name	0.00%	0
Company	0.00%	0
Address	0.00%	0
Address 2	0.00%	0
City/Town	0.00%	0
State/Province	0.00%	0
ZIP/Postal Code	0.00%	0
Country	0.00%	0
Email	100.00%	172
Phone Number	100.00%	172

Q18 Role within your Agency:



ANSWER CHOICES	RESPONSES	
Medical Director	1.16%	2
Program Administrator	25.00%	43
Quality Manager	35.47%	61
Clinical Provider (MD, NP, PA)	2.33%	4
Case Manager/Social Worker	6.40%	11
Nursing	3.49%	6
Other (please specify)	26.16%	45
TOTAL		172

Q19 Agency Data Manager:

Answered: 128 Skipped: 80

ANSWER CHOICES	RESPONSES	
Name	100.00%	128
Organization	95.31%	122
Email	94.53%	121
Phone	89.06%	114

Q20 Agency QI Lead

Answered: 121 Skipped: 87

ANSWER CHOICES	RESPONSES	
Name	100.00%	121
Organization	89.26%	108
Email	88.43%	107
Phone	86.78%	105

Q21 Agency Administrator:

Answered: 109 Skipped: 99

ANSWER CHOICES	RESPONSES	
Name	100.00%	109
Organization	97.25%	106
Email	96.33%	105
Phone	95.41%	104