Q1 First and Last Name

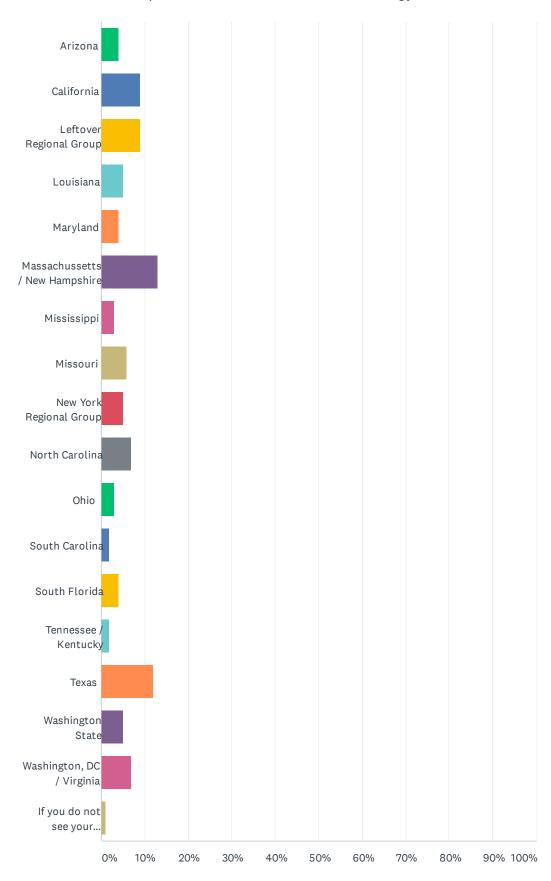
Q2 Agency

Q3 Email

Q4 Phone

Answered: 85 Skipped: 16

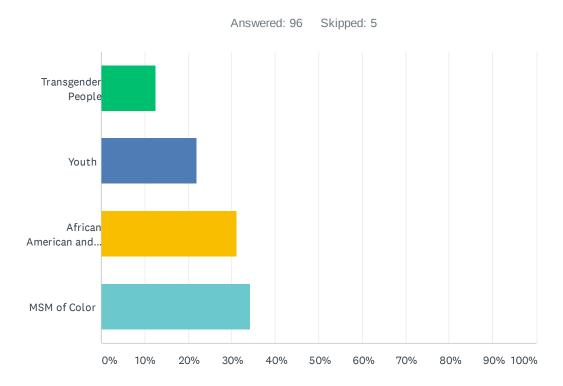
Q5 Regional Group Affiliation



end+disparities ECHO Collaborative: Technology Assessment

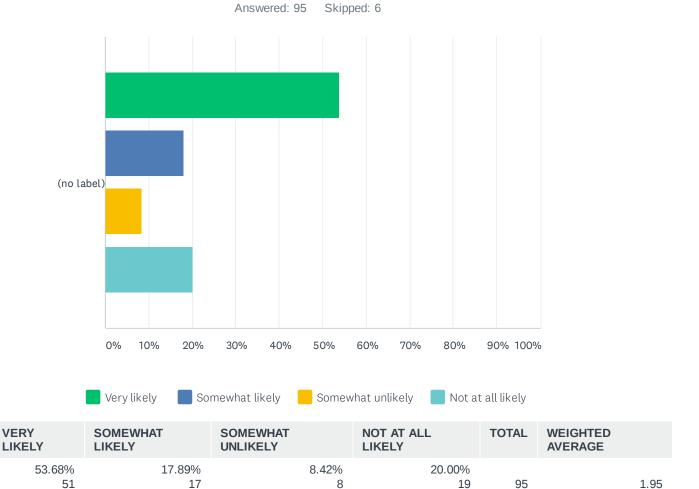
ANSWER CHOICES	RESPONSES	
Arizona	3.96%	4
California	8.91%	9
Leftover Regional Group	8.91%	9
Louisiana	4.95%	5
Maryland	3.96%	4
Massachussetts / New Hampshire	12.87%	13
Mississippi	2.97%	3
Missouri	5.94%	6
New York Regional Group	4.95%	5
North Carolina	6.93%	7
Ohio	2.97%	3
South Carolina	1.98%	2
South Florida	3.96%	4
Tennessee / Kentucky	1.98%	2
Texas	11.88%	12
Washington State	4.95%	5
Washington, DC / Virginia	6.93%	7
If you do not see your Regional Group, please specify below:	0.99%	1
TOTAL		101

Q6 Which HIV subpopulation have you and your agency chosen for this Collaborative?



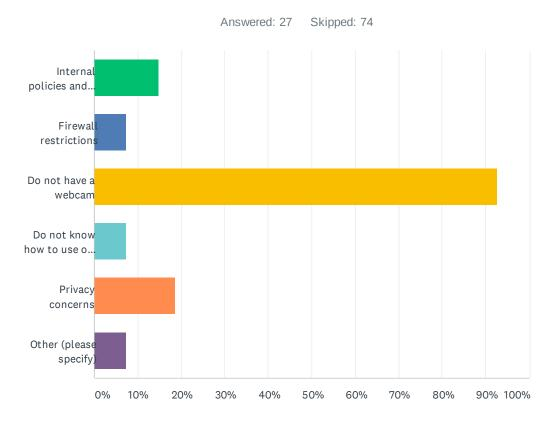
ANSWER CHOICES	RESPONSES	
Transgender People	12.50%	12
Youth	21.88%	21
African American and Latina Women	31.25%	30
MSM of Color	34.38%	33
TOTAL		96

Q7 How likely will you be able to consistently use a webcam for this Collaborative?



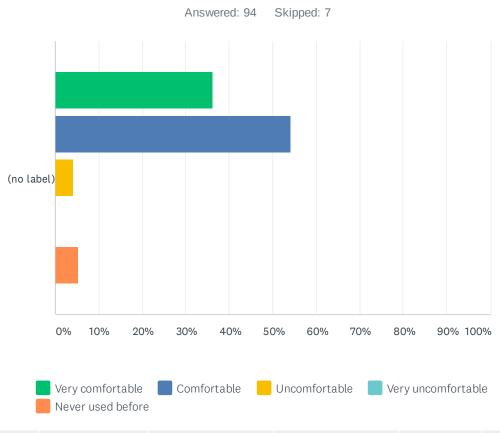
(no label)

Q8 What barriers would prevent you from routinely accessing a webcam?



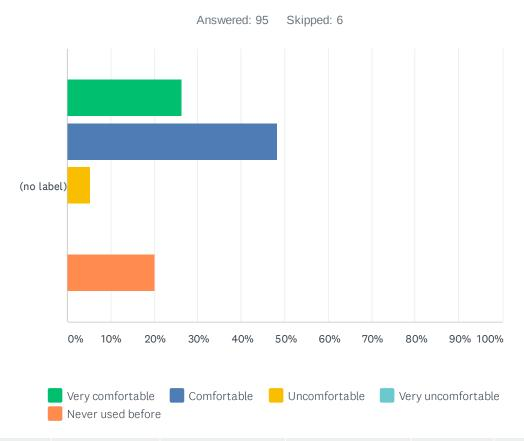
ANSWER CHOICES	RESPONSES	
Internal policies and procedures	14.81%	4
Firewall restrictions	7.41%	2
Do not have a webcam	92.59%	25
Do not know how to use or set up my webcam	7.41%	2
Privacy concerns	18.52%	5
Other (please specify)	7.41%	2
Total Respondents: 27		

Q9 What is your level of comfort with using an online video conferencing platform (such as WebEx, Go to Meeting, Zoom) to interact with peers and content experts?



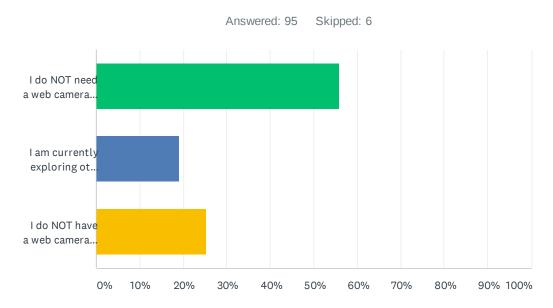
	VERY COMFORTABLE	COMFORTABLE	UNCOMFORTABLE	VERY UNCOMFORTABLE	NEVER USED BEFORE	TOTAL	WEIGHTED AVERAGE
(no label)	36.17% 34	54.26% 51	4.26% 4	0.00%	5.32% 5	94	1.84

Q10 What is your level of comfort with using the Zoom platform for videoconferencing?



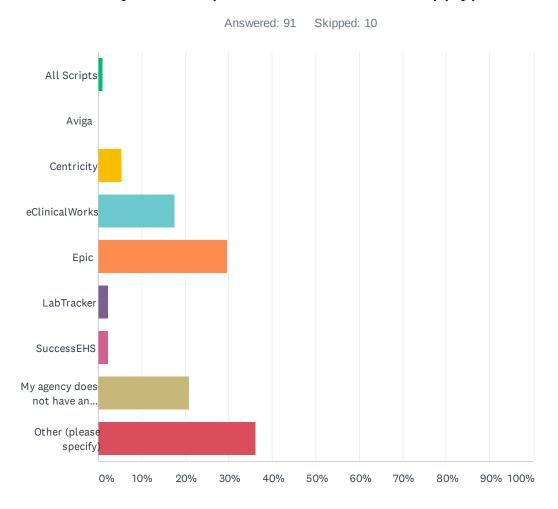
	VERY COMFORTABLE	COMFORTABLE	UNCOMFORTABLE	VERY UNCOMFORTABLE	NEVER USED BEFORE	TOTAL	WEIGHTED AVERAGE
(no label)	26.32% 25	48.42% 46	5.26% 5	0.00% 0	20.00% 19	95	2.39

Q11 If you do not have a web camera on your desktop computer or laptop, did you request a web cam from CQII for the duration of the Collaborative? [Please note that only one web camera is provided per agency, which has to be returned after the Collaborative.]



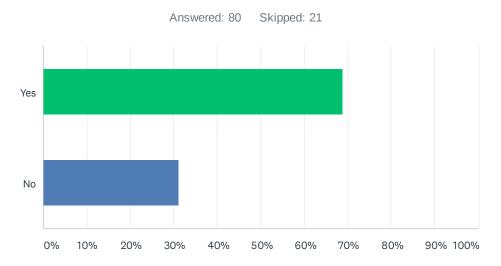
ANSWER CHOICES	RESPON	SES
I do NOT need a web camera from CQII	55.79%	53
I am currently exploring other options to get a camera from my agency and do NOT need a web camera at this point from CQII	18.95%	18
I do NOT have a web camera and will request one from CQII for this Collaborative	25.26%	24
TOTAL		95

Q12 Does your agency utilize any of the following electronic health record systems? (Please select all that apply)



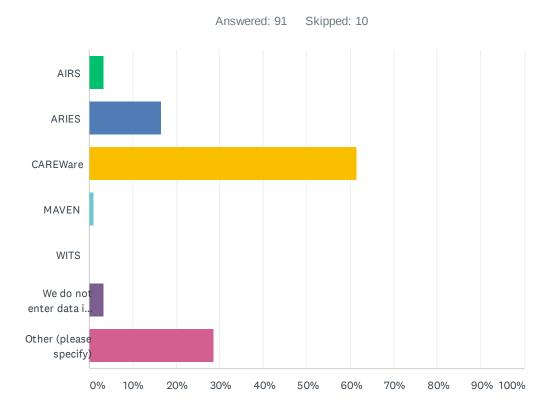
ANSWER CHOICES	RESPONSES	
All Scripts	1.10%	1
Aviga	0.00%	0
Centricity	5.49%	5
eClinicalWorks	17.58%	16
Epic	29.67%	27
LabTracker	2.20%	2
SuccessEHS	2.20%	2
My agency does not have an electronic health record system	20.88%	19
Other (please specify)	36.26%	33
Total Respondents: 91		

Q13 Do you feel your agency (or someone at your agency) is knowledgable about your health record system and has the ability to assist other agencies in using it for the purpose of the Collaborative?



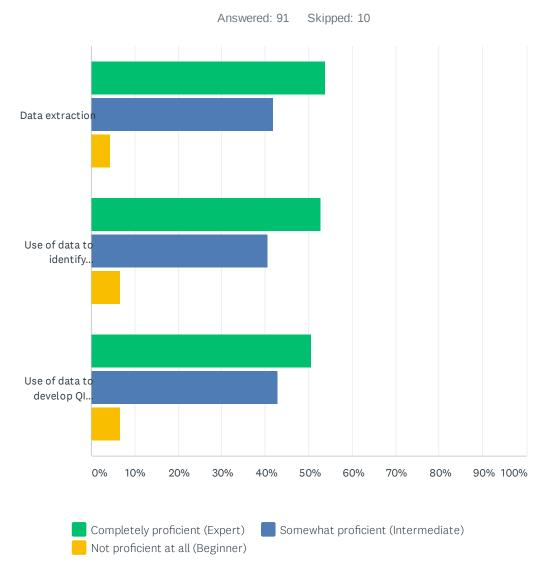
ANSWER CHOICES	RESPONSES	
Yes	68.75%	55
No	31.25%	25
TOTAL		80

Q14 Does your agency enter data into any of the following data reporting systems?



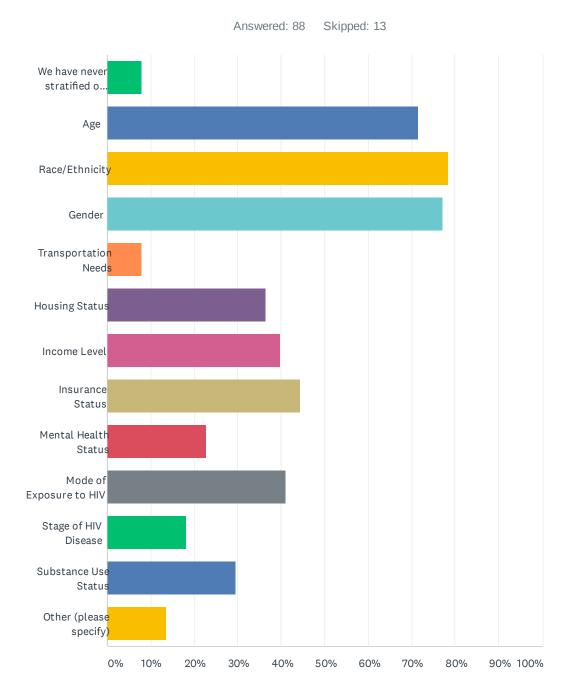
ANSWER CHOICES	RESPONSES	
AIRS	3.30%	3
ARIES	16.48%	15
CAREWare	61.54%	56
MAVEN	1.10%	1
WITS	0.00%	0
We do not enter data into any systems	3.30%	3
Other (please specify)	28.57%	26
Total Respondents: 91		

Q15 How do you rate your agency's proficiency in the following areas?



	COMPLETELY PROFICIENT (EXPERT)	SOMEWHAT PROFICIENT (INTERMEDIATE)	NOT PROFICIENT AT ALL (BEGINNER)	TOTAL	WEIGHTED AVERAGE
Data extraction	53.85% 49	41.76% 38	4.40% 4	91	1.51
Use of data to identify disparities	52.75% 48	40.66% 37	6.59% 6	91	1.54
Use of data to develop QI projects	50.55% 46	42.86% 39	6.59% 6	91	1.56

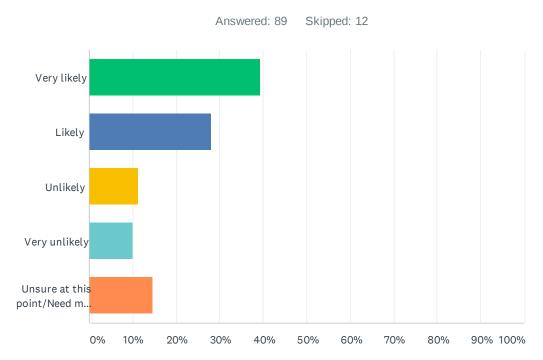
Q16 What criteria have you used to stratify your agency's performance measurement data in the last 12 months?



end+disparities ECHO Collaborative: Technology Assessment

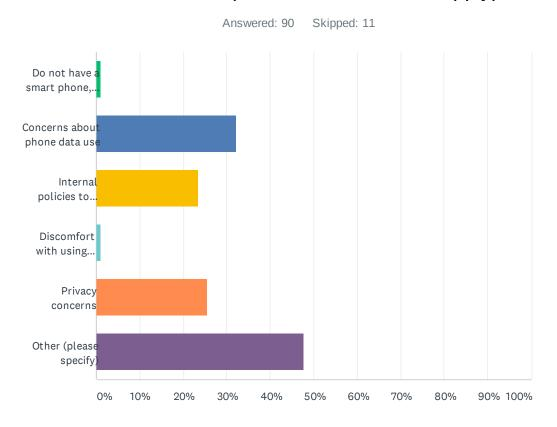
ANSWER CHOICES	RESPONSES	
We have never stratified our quality data in any way	7.95%	7
Age	71.59%	63
Race/Ethnicity	78.41%	69
Gender	77.27%	68
Transportation Needs	7.95%	7
Housing Status	36.36%	32
Income Level	39.77%	35
Insurance Status	44.32%	39
Mental Health Status	22.73%	20
Mode of Exposure to HIV	40.91%	36
Stage of HIV Disease	18.18%	16
Substance Use Status	29.55%	26
Other (please specify)	13.64%	12
Total Respondents: 88		

Q17 How likely are you to download and use this mobile app on your smart phone device or tablet? (Please select one)



ANSWER CHOICES	RESPONSES	
Very likely	39.33%	35
Likely	28.09%	25
Unlikely	11.24%	10
Very unlikely	10.11%	9
Unsure at this point/Need more information	14.61%	13
Total Respondents: 89		

Q18 What are potential barriers to utilizing this mobile app throughout the Collaborative? (Please select all that apply)



ANSWER CHOICES	RESPONSES	
Do not have a smart phone, tablet, or access to computer	1.11%	1
Concerns about phone data use	32.22%	29
Internal policies to download and use apps	23.33%	21
Discomfort with using smart phone/tablet/computer devices	1.11%	1
Privacy concerns	25.56%	23
Other (please specify)	47.78%	43
Total Respondents: 90		